
Library National Wetlands Research Center U. S. Fish and Wildlife Service 700 Cajundome Boulevard Lafayette, La. 70506

Biological Report 82(11.105) August 1989 TR EL-82-4

Species Profiles: Life Histories and Environmental Requirements of Coastal Fishes and Invertebrates (North and Mid-Atlantic)

TAUTOG AND CUNNER



QL 155 .S63 no. 82-11.105

> Fish and Wildlife Service U.S. Department of the Interior

Coastal Ecology Group Waterways Experiment Station

U.S. Army Corps of Engineers

ė

Biological Report 82(11.105) TR EL-82-4 August 1989

Species Profiles: Life Histories and Environmental Requirements of Coastal Fishes and Invertebrates (North Atlantic and Mid-Atlantic)

TAUTOG AND CUNNER

by

Peter J. Auster NOAA's National Undersea Research Program The University of Connecticut at Avery Point Groton, CT 06340

> Project Officer David Moran U.S. Fish and Wildlife Service National Wetlands Research Center 1010 Gause Boulevard Slidell, LA 70458

Performed for Coastal Ecology Group U.S. Army Corps of Engineers Waterways Experiment Station Vicksburg, MS 39180

and

U.S. Department of the Interior Fish and Wildlife Service Research and Development National Wetlands Research Center Washington, DC 20240

This series may be referenced as follows:

U.S. Fish and Wildlife Service. 1983-19___. Species profiles: life histories and environmental requirements of coastal fishes and invertebrates. U.S. Fish Wildl. Serv. Biol. Rep. 82(11). U.S. Army Corps of Engineers, TR EL-82-4.

This profile may be cited as tollows:

Auster, P.J. 1989. Species profiles: life histories and environmental requirements of coastal fishes and invertebrates (North Atlantic and Mid-Atlantic)--tautog and cunner. U.S. Fish Wildl. Serv. Biol. Rep. 82(11.105). U.S. Army Corps of Engineers, TR EL-82-4. 13 pp.

PREFACE

This species profile is one of a series on coastal aquatic organisms, principally fish, of sport, commercial, or ecological importance. The profiles are designed to provide coastal managers, engineers, and biologists with a brief comprehensive sketch of the biological characteristics and environmental requirements of the species and to describe how populations of the species may be expected to react to environmental changes caused by coastal development. Each profile has sections on taxonomy, life history, ecological role, environmental requirements, and economic importance, if applicable. A three-ring binder is used for this series so that new profiles can be added as they are prepared. This project is jointly planned and financed by the U.S. Army Corps of Engineers and the U.S. Fish and Wildlife Service.

Suggestions or questions regarding this report should be directed to one of the following addresses.

Information Transfer Specialist National Wetlands Research Center U.S. Fish and Wildlife Service NASA-Slidell Computer Complex 1010 Gause Boulevard Slidell, LA 70458

or

U.S. Army Engineer Waterways Experiment Station Attention: WESER-C Post Office Box 631 Vicksburg, MS 39180

CONVERSION TABLE

Metric to U.S. Customary

<u>Multiply</u>	<u>By</u>	<u>To Obtain</u>
millimeters (mm)	0.03937	inches
centimeters (cm)	0.3937	inches
meters (m)	3.281	feet
meters (m)	0.5468	fathoms
kilometers (km)	0.6214	statute miles
kilometers (km)	0.5396	nautical miles
square meters (m²)	10.76	square feet
square kilometers (km²)	0.3861	square miles
hectares (ha)	2.471	acres
liters (l)	0.2642	gallons
cubic meters (m ³)	35.31	cubic feet
cubic meters (m ³)	0.0008110	acre-feet
milligrams (mg)	0.00003527	ounces
grams (g)	0.03527	ounces
kilograms (kg)	2.205	pounds
metric tons (t)	2205.0	pounds
metric tons (t)	1.102	short tons
kilocalories (kcal)	3.968	British thermal units
Celsius degrees (°C)	1.8(°C) + 32	Fahrenheit degrees
<u>U.</u>	S. Customary to Metric	
inches	25.40	millimeters
inches	2.54	centimeters
feet (ft)	0.3048	meters
fathoms	1.829	meters
statute miles (mi)	1.609	kilometers
nautical miles (nmi)	1.852	kilometers
square feet (ft²)	0.0929	square meters
square miles (mi²)	2.590	square kilometers
acres	0.4047	hectares
gallons (gal)	3.785	liters
cubic feet (ft ³)	0.02831	cubic meters
acre-feet	1233.0	cubic meters
ounces (oz)	28350.0	milligrams
ounces (oz)	28.35	grams
pounds (lb)	0.4536	kilograms
pounds (lb)	0.00045	metric tons
short tons (ton)	0.9072	metric tons
British thermal units (Btu)	0.2520	kilocalories

CONTENTS

	<u>Page</u>
PREFACE CONVERSION FACTORS ACKNOWLEDGMENTS	iv
NONENOL ATURE (TAYONONY (DANOE	
NOMENCLATURE/TAXONOMY/RANGE	1
REASON FOR INCLUSION IN SERIES	- 5
LIFE HISTORY	
Spawning	
Larvae	6
Juveniles and Adults	
GROWTH CHARACTERISTICS	. /
ECOLOGICAL ROLE	. 8
ENVIRONMENTAL REQUIREMENTS	
Temperature	
Other Environmental Factors	
LITERATURE CITED	. 11

ACKNOWLEDGMENTS

I am grateful for the reviews by Alan Bejda of the National Marine Fisheries Service and Robert Sand of the University of Rhode Island. Their thoughtful comments greatly improved the text. Susan Stone prepared the illustrations and Jeanie Klemm expertly fed the computer the various drafts of the manuscript.

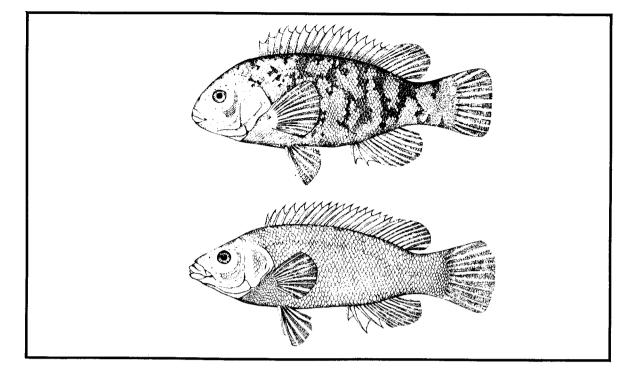


Figure 1. Tautog (top) and cunner (bottom).

TAUTOG AND CUNNER

NOMENCLATURE/TAXONOMY/RANGE

Scientific name <u>Tautoga</u> <u>onitis</u> Preferred common nameTautog (Figure 1)
Other common namesBlackfish, white chin
ClassOsteichthyes OrderPerciformes
FamilyLabridae
Scientific name <u>Tauţogolabrus</u> adspersus
Preferred common nameCunner (Figure 1)
Other common namesPerch, sea perch, blue perch, bergall, chogset, choggy
ClassOsteichthyes OrderPerciformes FamilyLabridae

Geographic range: Tautog--coastal region of Nova Scotia to South Carolina; abundant from Cape Cod south to the Delaware Capes. Cunner --coastal region and offshore banks from Conception Bay, Newfoundland, and southwestern Gulf of St. Lawrence, south to New Jersey, and occasionally to the entrance of Chesapeake Bay (Bigelow and Schroeder 1953; Liem and Scott 1966) (Figure 2).

MORPHOLOGY/IDENTIFICATION AIDS

The tautog and cunner are the only two representatives of labridae along the northeast coast of the United States. They are easily distinguished from other co-occurring fishes in having a single long dorsal

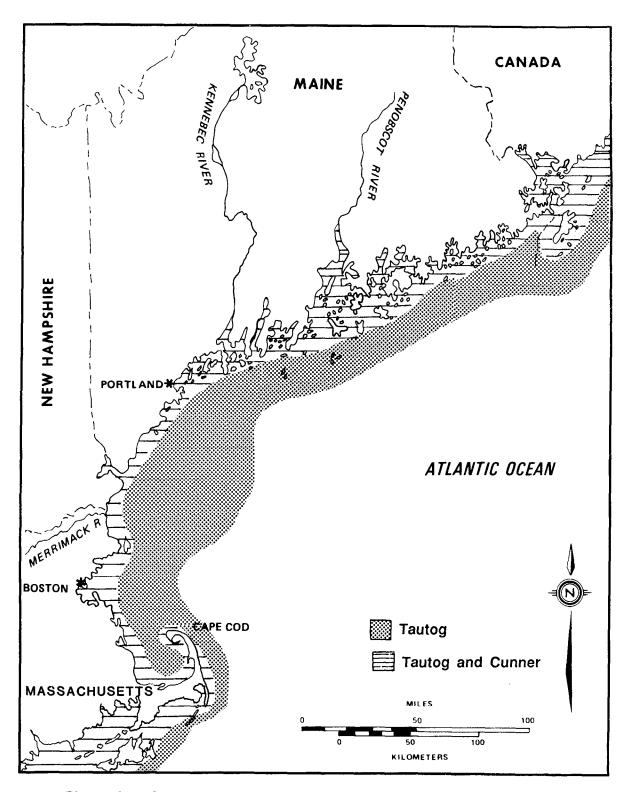


Figure 2a. Distribution of Tautog and Cunner in North Atlantic Region.

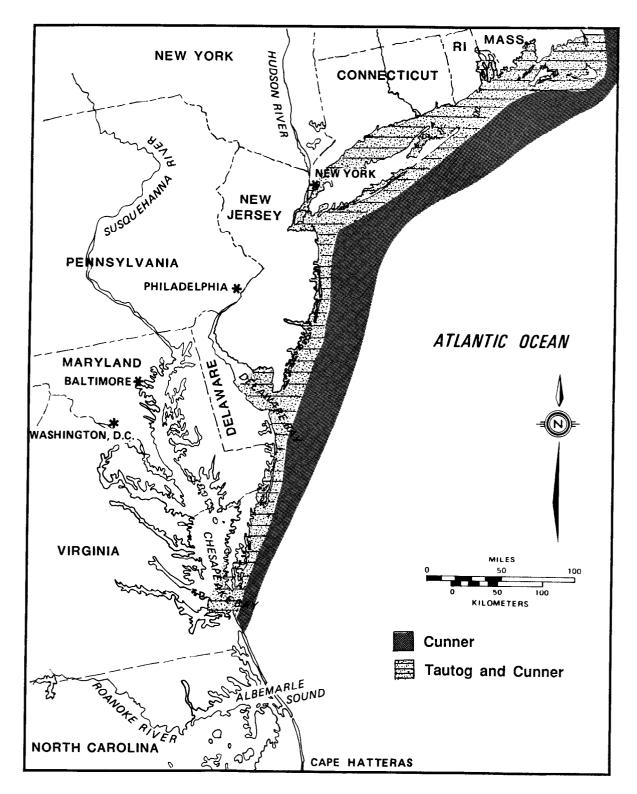


Figure 2b. Distribution of Tautog and Cunner in Mid-Atlantic Region.

fin, ventral fins almost directly beneath the pectorals, and a deep caudal peduncle. The anterior part of the dorsal fin is spiny; the rest is soft rayed. The point of division of spines and soft rays is not readily discernible. In both species, the roof of the mouth and the pharynx have crushing teeth suitable for breaking and grinding hard-shelled prey. The two species differ in dorsal profile from the mouth to the base of the dorsal fin; it is rounded in the tautog but relatively straight in the cunner. Also, the caudal peduncle is relatively wider and the caudal fin narrower in the tautog than in the cunner (Bigelow and Schroeder 1953; Liem and Scott 1966).

The adult tautog is blackish but has a slightly lighter ventral surface and a light to white chin. Juveniles have mottled or banded sides with black, gray, or green pigment. The color patterns of the cunner are variable; different areas are mottled brown, red, green, and blue. Young cunner (up to 10 cm total length) have a black spot at the anterior part of the soft dorsal fin rays (Bigelow and Schroeder 1953; Liem and Scott 1966).

The adult tautog is also much longer than the adult cunner. The tautog reaches a maximum length of 92 cm whereas the cunner has been recorded only up to 44 cm and generally does not exceed 31 cm (Bigelow and Schroeder 1953; Liem and Scott 1966).

Eggs, larvae, and postlarvae of tautog and cunner were described by Kuntz and Radcliffe (1918) and Williams (1967): These forms can be distinguished to species by morphological differences (Figures 3 and 4).

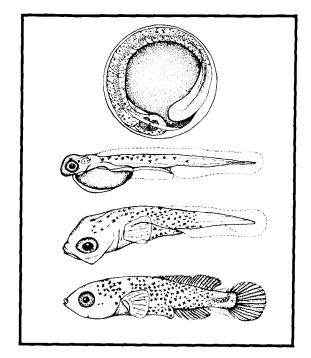


Figure 3. Tautog egg, 1-day-old 2.9 mm larva, 5 mm larva, and 10 mm fry (after Kuntz and Radcliffe 1918).

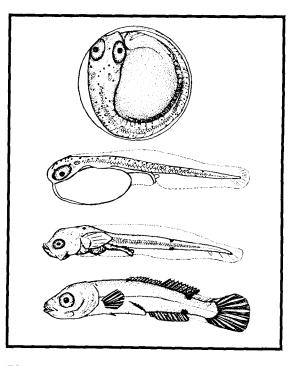


Figure 4. Cunner egg, newly hatched 2.2 mm larva, 4.2 mm larva, and 8 mm fry (after Kuntz and Radcliffe 1918).

REASON FOR INCLUSION IN SERIES

Both species are widespread along the northeast coast of the United (Bigelow and Schroeder 1953; States. Liem and Scott 1966). They are abundant in areas of rock reefs. piers, and other areas of high-relief habitat. Cunner are sometimes abundant enough locally in rocky pier habitats to exceed the biomass density of some tropical reef systems (Sand 1982). The tautog supports important coastal commercial and recreational In as much as neither fisheries. species migrates long distances, both may be key indicators of local stresses in the coastal regions along their range.

LIFE HISTORY

<u>Spawning</u>

the tautog, the sp between Cape Sable, In spawning season Nova Scotia, and Cape Hatteras, North Carolina, generally extends from mid-May to mid-August and peaks in June; in the cunner in the same region, it generally extends from early May to late August, and peaks in May-June (Colton et al. 1979). Cunner spawn in pairs or groups, depending on conditions (Wicklund 1970; Pottle and Green 1979; Pottle et al. 1981). The male cunner in Conception Bay, Newfoundland, is territorial, with a territory of about 50 m². Possession of a territory is necessary for successful mating. Females may select males more on the basis of the males' (frequency characteristics of own aggression and courtship, and body size) than on the basis of qualities of the territories such as size. Malemale competition may affect male reproductive success (Martel and Green During the spawning season, 1987). territorial males shift the major period of feeding from afternoon to morning and most territorial behavior (courtship and aggression) occurs in the afternoon (Green et al. 1985). Large mature tautog have been observed spawning in pairs and in groups in the laboratory (Olla and Samet 1977; Olla et al. 1981). Younger sexually mature tautog (without the sexually dimorphic mandible) may spawn only in groups because small males are unable to compete aggressively with larger males for females (Olla and Samet 1977). Eggs of both species are buoyant and are generally confined to the coastal waters (Bigelow and Schroeder 1953; Richards 1959; Croker 1965).

Fecundity and Eggs

Chenoweth (1963) showed that fecundity is size specific in the tautog. Fish 214-678 mm in fork length (weighing 170-5,207 g and 3-20 years old) contained 5,000 to 673,500 mature eggs. The model that describes the number of eggs (Y) related to length (X) in millimeters is

Y = -6.00307 + 3.0960X.

The relation of number of eggs (Y) to weight (X) in grams is

Y = 0.31492 + 1.07993X.

Tautog eggs have no oil globule, are generally larger than cunner and eggs (Kuntz and Radcliffe 1918). Egg from year to year; varies size reported diameters range from 0.70 to 1.14 mm diameter (Richards 1959: Chenoweth 1963). Year-to-year variation in reported measurements may be explained by time of sampling: mean diameters of eggs of both tautog cunner generally decrease and as season progresses. This spawning decrease is attributed to increasing water temperature (Williams 1967).

To the best of my knowledge, the fecundity of the cunner has not been investigated.

Tautog eggs hatch in 42-45 hours at 20-22 °C; probably 10-12 hours more

are required in colder water. Cunner eggs hatch within the same periods at similar temperatures (Bigelow and Schroeder 1953).

<u>Larvae</u>

Tautog larvae are about 2.2 mm long at hatching, and grow to about 3.3 mm in 96 hours at 20-22 °C. At this length, the yolk sac has been absorbed and the mouth is formed and functional. Dorsal and anal fins are distinct at 10 mm. At 30 mm, the fish show the general morphological characteristics of the adults. Most cells are uniformly piqment distributed over the trunk of the larval fish (Kuntz and Radcliffe 1918).

Newly hatched cunner are 2-2.2 mm long and have pigment cells distributed uniformly over the trunk. By 3 mm, the cells have migrated to form a pair of black spots on the dorsal and ventral sides between the base of the dorsal rays and the vent. The spots persist until the fish reach a length of to 20-25 mm; fish then develop the characteristic variable color pattern (Kuntz and Radcliffe 1918; Bigelow and Schroeder 1953). At 15 mm, the larval fish has the features of the adult.

Juveniles and Adults

Juveniles and adults of both cunner and tautog generally live together and depend on cover. Like all labridae, they are active during the day and become quiescent at night (Olla et al. 1975; Dew 1976). During this lethargic period, individual fish require shelter for protection. can include rock Habitat reefs, rock outcrops, gravel, eelgrass beds, kelp. The functional and requirement is that individual fish be able to remain alongside or under an object for shelter (Olla et al. 1974, 1975; Dew 1976). Shelter sites, therefore, may become a limiting factor of population size within a particular habitat, such as a rock reef (Olla et al. 1975), since all sizes of cunner and juvenile tautog (less than about 250 mm in total length) would require shelter of a similar size and type. Interspecific and intraspecific competition for sites may occur. This shelter hypothesis is supported because other reef fishes are limited by shelter; it is one of the factors that limit the size and diversity of coral reef fish assemblages (e.g. Smith and Tyler 1972).

Both species are active during the day, when they occur in loose aggregations near shelter sites. Current velocity can sometimes limit the area near shelter sites where the fish can forage (Auster 1987). Tautog are generally the less abundant species. Juvenile tautog, when of the same size as a portion of the cunner population, gain a protective advantage from predators by cooccurring with the numerically dominant species (Erlich and Erlich 1973; Frank and Leggett 1983; Auster 1984a).

Foraging in both species involves scan-and-pick feeding throughout the day (Olla et al. 1975; Dew 1976; Auster 1987). Cunner forage on a variety of benthic or near-bottom invertebrates (Bigelow and Schroeder 1953; Richards 1963; Chao 1973; Olla et al. 1975; Shumway and Stickney 1975; Sand 1982). Predominant prey species are blue mussels (<u>Mytilus</u> barnacles (<u>Balanus</u> spp.), <u>edulis</u>), soft shell clams (Mya arenaria), amphipods, shrimps, and small lobsters (Homarus americanus). Species and of prey varies by habitat, size latitude, and size class of fish.

Olla et al. (1975) showed that although juvenile tautog (in the size range of adult cunner) feed predominantly on mussels throughout the year, prey preferences of cunner shift seasonally. Juveniles of both species preferentially prey on mussels during May and June. Adult tautog did so throughout the year (Olla et al. 1974). Cunner preferences shift primarily to isopods (<u>Idotea baltica</u>) from July to October.

Cunner and tautog move about to various degrees during the day. Daily movements of the cunner and juvenile tautog are generally within several meters to several hundred meters of their nocturnal shelter site (Green 1975; Olla et al. 1974, 1975, 1979). Adult tautog, however, commonly move away from their shelter site during the day to feed on mussels that may be several hundred meters away (Olla et al. 1974).

Cunner and juvenile tautog disperse to seasonal habitats during summer from perennial habitats that are occupied year-round by most of the population (Olla et al. 1979). Seasonal habitats may be eelgrass, beds of macro-algae, or mussels. The need to disperse may be driven by aggressive competition during spawning. Increases in aggression directed at some part of the population may reduce the optimality of the perennial habitat, causing individual fish to seek other areas (011a et al. 1977, 1979). The return of the migratory group to perennial habitats in fall may also be due to the declining optimality of those habitats. Eelgrass and macro-algal stands are ephemeral habitats along most of the range of tautog and cunner. As the plants begin to die. the habitat value decreases. The migratory portion of the population shows no particular fidelity to perennial sites (Olla et al. 1979).

The fish overwinter at the perennial sites. They settle into individual shelters (crevices, along rock walls, under rocks), when temperatures reach between 8 and 5 °C, and remain "temperature debilitated" (torpid) until spring when water temperatures increase. Large fish become torpid before the smaller ones; thus, the smaller fish feed longer. Almost no feeding occurs during the period of torpor (Green and Farwell 1971; Olla et al. 1974, 1975, 1979; Dew 1976).

Seasonal movements, apparently driven by temperature, are greater in adult tautog. They occupy inshore habitats from April and May until late October. In winter, they generally move to deeper areas (25 to 45 m) with complex topography, where they may remain in torpor (Cooper 1966; Olla et al. 1974). In eastern Long Island Sound, overwintering adults have been seen in deep crevices of rocky reefs, inshore, at depths of less than 10 m (Auster, unpublished observation).

GROWTH CHARACTERISTICS

Cooper (1967) reported that in the tautog, males grow faster than females in length (i.e. 548 versus 501 mm average TL at age 22) but slower in weight (i.e., 1,716 versus 2,094 g average weight at age 20). The models describing the length-weight relationship are

log W = -4.35670 + 2.77660 log L (males)

and

log W = -4.80357 + 3.01607 log L (females)

where W = body weight (minus viscera) in grams and L = total length in millimeters.

Tautog are relatively slow growing for a heavily sought sport species. They require 9-10 years to reach a weight of 2 pounds (907 g), depending on sex. A 4-pound (1,814 g) fish is about 25 years old if male, or 15 years old if female. The greatest recorded age of a tautog is 34 years (Cooper 1967).

Cunner grow considerably slower than tautog and reach a maximum age of 6 years (Cooper 1967; Serchuk and Cole 1974). Dew (1976) described the length-weight model for cunner as

 $\log W = -5.2512 + 3.2169 \log L$

(both sexes). This model is similar to the one reported by Serchuk and Cole (1974) except that the authors did not use eviscerated weights. Neither reported differences in growth of cunner by sex.

FISHERY

Tautog populations north of Cape Cod have never been large, and have contributed little to the commercial or recreational catch (Bigelow and Schroeder 1953). South of Cape Cod, however, they are an important recreational species and support a small commercial fishery. They are primarily harvested with hook and line and by trawl, but some are caught with gill nets and by spearfishing (Blake and Smith 1984). The recreational catch (Table 1) is far greater than the commercial catch (Blake and Smith 1984; National Marine Fisheries 1980-1987; Sampson 1981). Service Tautog's slow growth and seasonal site tenacity may make it susceptible to Some coastal states Rhode Island, and overfishing. (Connecticut, Massachusetts) have recently established a minimum size limit of tautog for commercial or recreational fishermen. The regulations vary from state to state due to variations in fishing effort. No plan now exists Federal management of for the species.

The cunner was a favorite panfish during the late 19th and early 20th centuries (Bigelow and Schroeder 1953); however, landings were reported erratically. It is not now widely regarded as a commercial or sport species, but is a significant part of the catch of vacationing tourists and other bait fishermen along the shore (Serchuk and Frame 1973). No state regulates the landings of this species.

ECOLOGICAL ROLE

Cunner and tautog are year-round resident members of the nearshore fish assemblage and are locally abundant in their preferred habitats. Sand (1982) showed that the density of cunner was 3.9 fish/m² (80 g/m^2) in an area of Narragansett Bay, Rhode Island. These values for density and biomass are about 10 times larger than those for many temperate demersal fish assemblages and are within the range of tropical reef assemblages. Cunner tautog both prey heavily on and benthic organisms (Olla et al. 1974, 1975) and the effect of an individual tautog or cunner on benthic prey populations is equal to or greater than that of other individual predators such as gastropods or starfish (Sand 1982). Both species may be direct competitors with other benthic predators that prefer blue mussels as These species include the prey. commercially important American lobster (Weiss 1970).

ENVIRONMENTAL REQUIREMENTS

Temperature

Cunner become torpid when metabolism is depressed by falling (Haugaard water temperatures and Irving 1943). At about 8 °C, the remain in shelter largest fish throughout the day. As temperature decreases further, the smaller fish in shelters. As water remain temperatures increase in spring, the trend reverses, the smaller fish resuming activity before the large ones. Differences between the largest

Year	ME	NH	MA	RI	СТ	NY	NJ	DE	MD	VI	TOTAL
1979		66	53 681	696 532	507 780	1,348 1,360	344 322	86		260	3,294 3,741
1980			151 595	835 1,025	474 1,035	1,688 1,197	137 525				3,285 4,377
1981			429 714	260 149	78 365	925 783	117 252	•		188	1,997 2,263
1982	30		1,143 625	326 631	211 241	831 914	806 828	148	36	70	3,571 3,269
1983		48	1,224 737	305 479	326 	967 1,800	440 2,149			574 	3,836 5,213
1984			400 342	804 835	465 534	697 1,903	479 1,113	42	59 	815	3,761 4,727
1985	- 		179 418	144 929	244 323	2,127 1,340	1,074 165	41		331	4,140 3,175
1986			2,742 108	1,065 517	371 690	1,638 1,272	2,540 110	297		509 	9,162 2,697

Table 1. Estimated number (thousands) of tautog (top) and cunner (bottom) caught by marine recreational fishermen along the northeast and mid-Atlantic coasts of the U.S. (adapted from National Marine Fisheries Service, 1980-1987).

and smallest fish are 1 to 3 weeks in both fall and spring (Dew 1976).

The behavior of juvenile tautog is identical with that of cunner during decreasing temperatures; the fish remain in torpor in shelters at perennial habitat sites throughout the winter (Olla et al. 1974). Adults migrate to deeper offshore sites when temperatures decrease to about 10 °C (Cooper 1966; Olla et al. 1974).

Responses of tautog when exposed to upper sublethal temperatures (26-32 $^{\circ}$ C) in the laboratory include shelter seeking during the day, and reduction in activity, aggressiveness, and feeding (Olla and Studholme 1975; and Olla et al. 1978, 1980). The fish

closer to shelter remain while stressed, as they do at the lower sublethal temperatures. During periods when the fish are debilitated temperature extremes, by shelter seeking outside the diel cycle protects individuals from predators.

The shelter-seeking stress response in both species limits the ability of the fish to migrate when the local habitat is under stress.

<u>Habitat</u>

Both species require shelter sites at night, during which they rest or are torpid. Juvenile tautog and cunner of all sizes require adjacent shelter during the day as well (Olla et al. 1974, 1975). Biogenic habitats such as stands of eelgrass or of only macro-algae present are seasonally and are occupied only in summer. The fish return to their perennial habitat when seasonal habitats degrade (Olla et al. 1979). Interspecific and intraspecific competition for shelter sites may limit populations of both species. Cunner and juvenile tautog less than about 250 mm long require similar shelter sites (Olla et al. 1975). Individuals of either species that can not compete for optional shelter are exposed to increased risk of predation.

Other Environmental Factors

Current velocity has been shown to affect the small-scale spatial distribution and to change foraging behavior patterns of fish of different sizes and species, including tautog and cunner (Auster 1984b, 1985, 1987).

Cyclical changes in current velocity over topographically complex habitats, which are shelter sites for cunner and tautog, shifted the small-scale spatial distribution of fish by size. For example, increasing current velocitv causes increasing minimum size of cunner foraging on surfaces exposed to the current. Fish of different sizes within a species are limited in their maneuverability at specific current velocities. Areas to currents become prey exposed refuges for fish of specific sizes as velocity increases. These areas again available, become and others restricted, as tidal current direction shifts. Changes in current speed and direction, resulting in concomitant small-scale shifts in distribution, continuously shift the prey available to predators. This phenomenon may provide a short-term isolating mechanism for different sizes of fish to reduce both interspecific and intraspecific competition in what may be a food-limited system.

LITERATURE CITED

- Auster, P.J. 1984a. Aggregations of cunner, <u>Tautogolabrus adspersus</u> and cod, <u>Gadus morhua</u>: Cooccurrence with a dominant species in a temperate marine fish assemblage. Northwest Atlantic Fisheries Organization SCR Doc. 84/VI/10. 4 p.
- Auster, P.J. 1984b. Current induced effects on the small scale spatial distribution of fish. Am. Zool. 13:86A.
- Auster, P.J. 1985. Some observations of fish orientation to current direction and effects on predatorprey interactions. Northwest Atlantic Fisheries Organization Sci. Coun. Studies, 8:53-55.
- Auster, P.J. 1987. The effect of current speed on the small scale spatial distribution of fishes. Symposia series for undersea research. Vol. 2(2): 7-16 NOAA Office of Undersea Research, Rockville, MD.
- Bigelow, H.B., and W.C. Schroeder. 1953. Fishes of the Gulf of Maine. U.S. Fish Wildl. Serv. Fish. Bull. 53:1-577.
- Blake, M.M., and E.M. Smith. 1984. A marine resources management plan for the state of Connecticut. Dep. of Environ. Prot., Waterford. 244 p.
- Chao, L.N. 1973. Digestive system and feeding habits of cunner, <u>Tautogolabrus</u> adspersus, a

stomachless fish. U.S. Natl. Mar. Fish. Serv. Fish. Bull. 71:565-586.

- Chenoweth, S. 1963. Spawning and fecundity of the tautog, <u>Tautoga</u> <u>onitis</u>. M.S. Thesis. University of Rhode Island, Kingston. 60 pp.
- Colton, J.B., W.G. Smith, A.W. Kendall, Jr., P.L. Berrien, and M.P. Fahay. 1979. Principal spawning areas and times of marine fishes, Cape Sable to Cape Hatteras. U.S. Natl. Mar. Fish. Serv. Fish. Bull. 76:911-915.
- Cooper, R.A. 1966. Migration and population estimation of the tautog, <u>Tautoga</u> <u>onitis</u> (Linnaeus), from Rhode Island. Trans. Am. Fish. Soc. 95:239-247.
- Cooper, R.A. 1967. Age and growth of the tautog, <u>Tautoga onitis</u> (Linnaeus), from Rhode Island. Trans. Am. Fish. Soc. 96:134-142.
- Croker, R.A. 1965. Planktonic fish eggs and larvae of Sandy Hook estuary. Chesapeake Sci. 6:92-95.
- Dew, C.B. 1976. A contribution to the life history of the cunner, <u>Tautogolabrus</u> <u>adspersus</u>, in Fishers Island Sound, Connecticut. Chesapeake Sci. 17:101-113.
- Erlich, P.R., and A.H. Erlich. 1973. Coevolution: heterotypic schooling in Caribbean reef fishes. Am. Nat. 107:157-160.

- Frank, K.T., and W.C. Leggett. 1983. Multispecies larval fish associations: accident or adaptation? Can. J. Fish. Aquatic Sci. 40:754-762.
- Green, J.M. 1975. Restricted movements and homing of the cunner, <u>Tautogolabrus</u> <u>adspersus</u> (Walbaum 1792), in Newfoundland. Can. J. Zool. 49:1497-1499.
- Green, J.M., and M. Farwell. 1971. Winter habits of the cunner, <u>Tautogolabrus adspersus</u> (Walbaum 1792), in Newfoundland. Can. J. Zool. 49:1497-1499.
- Green, J.M., G. Martel, and E.A. Kingsland. 1985. Foraging time allocation in a territorial fish: influence of reproductive activities. Mar. Ecol. Prog. Ser. 24:23-26.
- Haugaard, N., and L. Irving. 1943. The influence of temperature upon the oxygen consumption of the cunner (<u>Tautogolabrus adspersus</u> Walbaum) in summer and in winter. J. Cell. Comp. Physiol. 21:19-26.
- Kuntz, A., and L. Radcliffe. 1918. Notes on the embryology and larval development of twelve teleostean fishes. Bull. U.S. Bur. Fish. 35:87-134.
- Liem, A.H., and W.B. Scott. 1966. Fishes of the Atlantic Coast of Canada. Fish. Res. Board Can. Bull. No. 155, 485 pp.
- Martel, G., and J.M. Green. 1987. Differential spawning success among territorial cunners, <u>Tautogolabrus</u> <u>adspersus</u>, Labridae. Copeia 1987:643-648.
- National Marie Fisheries Service. 1980-87. Marine recreational fishery statistics survey, Atlantic

and Gulf coasts, 1979 (revised)-80, 1981-82, 1983-84, 1985-1986. U.S. Natl. Mar. Fish. Serv. Curr. Fish. Stat. Numbers 8063, 8322, 8324, 8326, 8327, 8392.

- Olla, B.L., and C. Samet. 1977. Courtship and spawning behavior of the tautog, <u>Tautoga onitis</u> (Pisces: Labridae), under laboratory conditions. U.S. Natl. Mar. Fish. Serv. Fish. Bull. 75:585-599.
- Olla, B.L., and A.L. Studholme. 1975. The effect of temperature in the behavior of young tautog, <u>Tautog</u> <u>onitis</u> (L.). p. 75-93 <u>in</u> Proceedings of the ninth European marine biology symposium. Aberdeen University Press.
- Olla, B.L., A.J. Bejda, and A.D. Martin. 1974. Daily activity, movements, feeding, and seasonal occurrences in the tautog, <u>Tautoga</u> <u>onitis</u>. U.S. Natl. Mar. Fish. Serv. Fish. Bull. 72:27-35.
- Olla, B.L., A.J. Bejda, and A.D. Martin. 1975. Activity, movements, and feeding behavior of the cunner, <u>Tautogolabrus</u> adspersus, and comparison of food habits with young tautog, <u>Tautoga</u> onitis, off Long Island, New York. U.S. Natl. Mar. Fish. Serv. Fish. Bull. 73:895-900.
- Olla, B.L., C. Samet, A.J. Bejda, and A.L. Studholme. 1977. Social behavior as related to environmental factors in the tautog, <u>Tautoga</u> <u>onitis</u>. Pages 47-99 <u>in</u> the behavior of marine organisms: plenary papers. Mar. Sci. Res. Lab. Tech. Rep. 20, Memorial University Newfoundland.
- Olla, B.L., A.L. Studholme, A.J. Bejda, C. Samet, and A.D. Martin. 1978. Effects of temperature on activity and social behavior of the adult tautog <u>Tautoga onitis</u> under laboratory conditions. Mar. Biol. (Berl.) 45: 369-378.

- Olla, B.L., A.J. Bejda, and A.D. Martin. 1979. Seasonal dispersal and habitat selection of cunner, <u>Tautogolabrus</u> adspersus, and young tautog, <u>Tautoga</u> onitis, in Fire Island Inlet, Long Island, New York. U.S. Natl. Mar. Fish. Serv. Fish. Bull. 77:255-261.
- Olla, B.L., A.L. Studholme, A.J. Bejda, and C. Samet. 1980. Role of temperature in triggering migratory behavior of the adult tautog <u>Tautoga</u> <u>onitis</u> under laboratory conditions. Mar. Biol. (Berl.) 59:23-30.
- Olla, B.L., C. Samet, and A.L. Studholme. 1981. Correlates between number of mates, shelter availability and reproductive behavior in the tautog <u>Tautoga</u> <u>onitis</u>. Mar. Biol. (Berl.) 62:239-248.
- Pottle, R.A., and J.M. Green. 1979. Field observations on the reproductive behavior of the cunner, <u>Tautogolabrus adspersus</u> (Walbaum), in Newfoundland. Can. J. Zool. 57:247-256.
- Pottle, R.A., J.B. Green, and G. Martel. 1981. Dualistic spawning behavior of the cunner, <u>Tautogolabrus</u> <u>adspersus</u> (Pisces: Labridae), in Bonne Bay, Newfoundland. Can. J. Zool. 59:1582-1585.
- Richards, S.W. 1959. Pelagic fish eggs and larvae of Long Island Sound. Bull. Bingham Oceanogr. Collect. Yale Univ. 17:95-124.
- Richards, S.W. 1963. The demersal fish population of Long Island Sound. Bull. Bingham Oceanogr. Collect. Yale Univ. 18(2). 101 pp.
- Sampson, R.F., Jr. 1981. Connecticut marine recreational fisheries

survey. State of Connecticut. Dep. of Environ. Prot., Waterford.

- Sand, R.L. 1982. Aspects of the feeding ecology of the cunner, <u>Tautogolabrus</u> <u>adspersus</u> in Narragansett Bay. M.S. Thesis. University of Rhode Island, Kingston.
- Serchuk, F.M., and D.W. Frame. 1973. An annotated bibliography of the cunner, <u>Tautogolabrus</u> <u>adspersus</u> (Walbaum). U.S. Dep. Comm., Natl. Mar. Fish. Serv., SSRF-668.
- Serchuk, F.M. and C.F. Cole. 1974. Age and growth of the cunner, <u>Tautogolabrus</u> <u>adspersus</u> (Walbaum) (Pisces:Labridae) in the Weweantic River estuary, Massachusetts. Chesapeake Sci. 15:205-213.
- Shumway, S.E., and R.R. Stickney. 1975. Notes on the biology and food habits of the cunner. N.Y. Fish Game J. 22:71-79.
- Smith, C.L., and J.C. Tyler. 1972. Space resource sharing in a coral reef fish community. Nat. Hist. Mus. Los Ang. Cty. Sci. Bull. 14:125-170.
- Weiss, H.M. 1970. The diet and feeding of the lobster <u>Homarus</u> <u>americanus</u>, in Long Island Sound. Ph.D. Dissertation. The University of Connecticut, Storrs.
- Wicklund, R.I. 1970. Observations on the spawning of the cunner in waters of northern New Jersey. Chesapeake Sci. 11:137.
- Williams, G.C. 1967. Identification and seasonal size changes of eggs of the labrid fishes, <u>Tautogolabrus</u> <u>adspersus</u> and <u>Tautoga</u> <u>onitis</u>, of Long Island Sound. Copeia 1967:452-453.

50272-101		
REPORT DOCUMENTATION 1. REPORT NO. PAGE Biological Report 82(11.10)5) * 2.	3. Recipient's Accession No.
4. Title and Subtitle Species Profiles: Life Histories and Environ of Coastal Fishes and Invertebrates (North At	5. Report Date August 1989	
Mid-Atlantic)Tautog and Cunner		6.
7. Author(s) Peter J. Auster		8. Performing Organization Rept. No.
9. Performing Organization Name and Address U.S. Fish and Wildlife Service	<u></u>	10. Project/Task/Work Unit No.
National Fishery Research Center		11. Contract(C) or Grant(G) No.
Building 204, Naval Station Puget Sound	(C)	
Seattle, WA 98115-5007 12. Sponsoring Organization Name and Address		(G)
U.S. Department of the Interior U.S. Army	Corps of Engineers Experiment Station	13. Type of Report & Period Covered
Washington, DC 20240 Vicksburg,	14.	
*U.S. Army Corps of Engineers Report No. TR EL 16. Abstract (Limit: 200 words)	-82-4	
range, life history, and environmental requ shellfishes. They are designed to assist i Tautog (<u>Tautoga onitis</u>) and cunner (<u>Tautogo</u> coastally distributed species along the nor during the day and require shelter sites at They also require overwintering shelter whe feeding on a variety of primarily benthic s mussels (<u>Mytilus edulis</u>). Tautog spawn fro from early May to late August. Longevity o species, is 6 years and that of tautog, the Due to their nocturnal and low-temperature to avoid short-term detrimental environment undertake no long-distance migrations, they stress along the coast.	n environmental impac <u>labrus</u> <u>adspersus</u>) are theast U.S. Both spe night, when they are n torpid. Cunner are pecies; tautog feed p m mid-May to mid-Augu f cunner, the smaller larger species,is ab inactivity, these spe al disturbances. Sin	t assessment. common cies are active inactive. comnivorous, primarily on st and cunner of the two pout 34 years. cies are unable ace they
17. Document Analysis a. Descriptors		
b. Identifiers/Open-Ended Terms Tautog Life history		
Tautog Life history Life history <u>Tautoga onitis</u> Ecological ro	le	
	requirements	
c. COSATI Field/Group		
18. Availability Statement	19. Security Class (This Re	
Unlimited release	Unclassified 20. Security Class (This Pa	13 ge) 22. Price
(See ANSI-Z39.18)	Unclassified	OPTIONAL FORM 272 (4-77
365 MIGI-L33.10)		(Formerly NTIS-35)

Department of Commerce

Species	profiles	:			25338
Áuster,	Peter J.		QL 155	.\$63	no.82
Southern	science	center			

As the Nation's principal conservation agency, the Department of the Interior has responsibility for most of our nationally owned public lands and natural resources. This includes fostering the wisest use of our land and water resources, protecting our fish and wildlife, preserving the environmental and cultural values of our national parks and historical places, and providing for the enjoyment of life through outdoor recreation. The Department assesses our energy and mineral resources and works to assure that their development is in the best interests of all our people. The Department also has a major responsibility for American Indian reservation communities and for people who live in island territories under U.S. administration.



U.S. DEPARTMENT OF THE INTERIOR FISH AND WILDLIFE SERVICE

TAKE PRIDE in America



UNITED STATES DEPARTMENT OF THE INTERIOR FISH AND WILDLIFE SERVICE National Wetlands Research Center NASA-Slidell Computer Complex 1010 Gause Boulevard Slidell, LA 70458

OFFICIAL BUSINESS PENALTY FOR PRIVATE USE, \$300 POSTAGE AND FEES PAID U.S. DEPARTMENT OF THE INTERIOR INT-423