
Library National Weilands Research Center U. S. Fish and Wildow Service 700 Cajundome Boulevard Lafayette, La. 70506

Biological Report 82 (11.68) August 1986 TR EL-82-4

Species Profiles: Life Histories and Environmental Requirements of Coastal Fishes and Invertebrates (Mid-Atlantic)

SOFTSHELL CLAM



Fish and Wildlife Service U.S. Department of the Interior Coastal Ecology Group Waterways Experiment Station

U.S. Army Corps of Engineers



Biological Report 82(11.68) **TR EL-82-4 August 1986**

Species Profiles: Life Histories and Environmental Requirements of Coastal Fishes and Invertebrates (Mid-Atlantic)

SOFTSHELL CLAM

by

and the second se

Barbara J. Abraham Department of Biological Sciences P.O. Box 6565 Hampton University Hampton, VA 23668

and

Perian L. Dillon Department of Marine and Coastal Environmental Studies Hampton University Hampton, VA 23668

> Project Manager Carroll L. Cordes Project Officer David Mbran National Wetlands Research Center U.S. Fish and Wildlife Service 1010 Gause Boulevard Slidell, LA 70458

Performed for Coastal Ecology Group Waterways Experiment Station U.S. Army Corps of Engineers Vicksburg, MS 39180

and

National Wetlands Research Center Fish and Wildlife Service U.S. Department of the Interior Washington, DC 20240

This series may be referenced as follows:

U.S. Fish and Wildlife Service. 1983-19. Species profiles: life histories and environmental requirements of coasts fishes and invertebrates. U.S. Fish Wildl. Serv. Biol. Rep. 82(11); U.S. Army Corps of Engineers, TR EL-82-4.

This profile should be cited as follows:

Abraham, B.J., and P.L. Dillon.1986.Species profiles:life histories and
environmental requirements of coastal fishes and invertebrates
(mid-Atlantic)--softshell clam U.S. Fish Wildl. Serv. Biol. Rep. 82(11.68).
U.S. Army Corps of Engineers, TR EL-82-4.18 pp.

PREFACE

This species profile is one of a series on coastal aquatic organisms, principally fish, of sport, commercial, or ecological importance. The profiles are designed to provide coastal managers, engineers, and biologists with a brief comprehensive sketch of the biological characteristics and environmental requirements of the species and to describe how populations of the species may be expected to react to environmental changes caused by coastal development. Each profile has sections on taxonomy, life history, ecological role, environmental requirements, and economic importance, if applicable. A three-ring binder is used for this series so that new profiles can be added as they are prepared. This project is jointly planned and financed by the U.S. Army Corps of Engineers and the U.S. Fish and Wildlife Service.

Suggestions or questions regarding this report should be directed to one of the following addresses.

Information Transfer Specialist National Wetlands Research Center U.S. Fish and Wildlife Service NASA-Slide11 Computer Complex 1010 Gause Boulevard Slide11, LA 70458

or

U.S. Army Engineer Waterways Experiment Station Attention: WESER-C Post Office Box 631 Vicksburg, MS 39180

CONVERSION TABLE

Metric to U.S. Customary

J

١

<u>Multiply</u>	Ву	<u>To Obtain</u>
millimeters (mm)	0. 03937	i nches
centimeters (cm)	0. 3937	i nches
meters (m)	3. 281	feet
kilometers (km)	0. 6214	mi l es
square meters (m ²)	10. 76	square feet
square kilometers (km ²)	0. 3861	square miles
hectares (ha)	2. 471	acres
liters (1)	0. 2642	gallons
cubic meters (m ³)	35. 31	cubic feet
cubic meters	0. 0008110	acre-feet
milligrams (mg)	0. 00003527	ounces
grams (g)	0. 03527	ounces
kilograms (kg)	2. 205	pounds
metric tons (t)	2205. 0	pounds
metric tons	1. 102	short tons
kilocalories (kcal)	3. 968	British thermal units
Celsius degrees	1.8(°C) + 32	Fahrenheit degrees
	<u>U.S. Customary to Me</u>	tric
inches	25. 40	millimeters
inches	2. 54	centimeters
feet (ft)	0. 3048	meters
fathoms	1. 829	meters
miles (mi)	1. 609	kilometers
nautical miles (mmi)	1. 852	kiloneters
square feet (ft ²)	0. 0929	square meters
acres	0. 4047	hectares
square miles (mi ²)	2. 590	square kilometers
gallons (gal)	3. 785	liters
cubic feet (ft ³)	0. 02831	cubic meters
acre-feet	1233. 0	cubic meters
ounces (oz)	28. 35	grams
pounds (lb)	0. 4536	kilograms
short tons (ton)	0. 9072	metric tons
British thermal units (Btu)	0. 2520	kilocalories
Fahrenheit degrees	0.5556(°F - 32)	Cel si us degrees

CONTENTS

	Page
PREFACE	iii iv vi
NOMENCLATURE/TAXONOMY/RANGE	1
MORPHOLOGY/IDENTIFICATION AIDS	1
REASON FOR INCLUSION IN SERIES	3
LIFE HISTORY.	3
Reproductive Physiology and Strategy	3
Spawning	3
Larvae	4 4 5
COMMERCIAL AND SPORT FISHERIES	5
Fisheries	5
Population Dynamics	6
ECOLOGICAL ROLE.	7
Feeding Habits	7
Predators	8
Competitors	9
Parasites	9
ENVIRONMENTAL REQUIREMENTS AND TOLERANCES	10
Temperature Salinity Salinity Substrate	10 10 11
Oxygen and pH	11
Pollutants	12
LITERATURE CITED	15

ACKNOWLEDGMENTS

We are grateful to Victor Kennedy, Horn Point Environmental Laboratory, Cambridge, Maryland, for his helpful review of the rough draft of this manuscript.

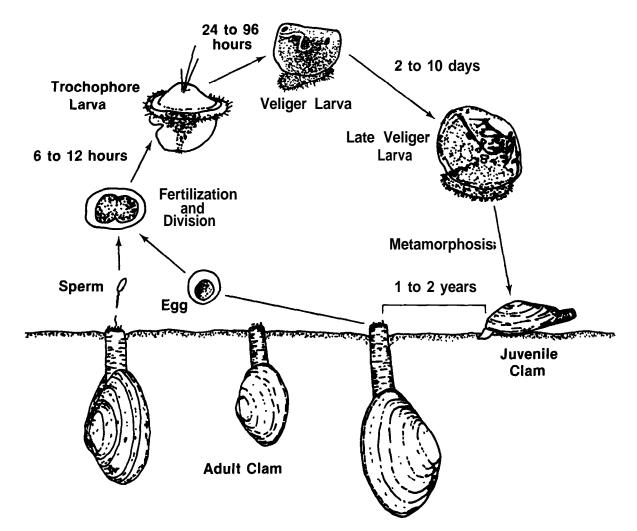


Figure 1. Life cycle of the softshell clam (after Anonymous 1983).

SOFTSHELL CLAM

NOMENCLATURE/TAXONOMY/RANGE

Scientific	name	<u>Mya</u>	<u>arena</u>	<u>ria</u> L.
Preferred	comon	name	Sof	ftshell
clam (Fig				
Other com	on name	es S	teane	r (New
Engl and),				
1978); lo	ong-neck	clam (l	Light	1967);
nanni nose	Ū (Chesapea	ke	Bay)
(Pfitzenn	eyer 197	'2)		
Class			B [.]	ivalvia
Order		Eul ane	ellibra	anchi a
Family			M	yacidae
J			•	•

Geographic range: along the Atlantic coast from the Subarctic to Cape Hatteras, less commonly to South Carolina (Figure 2); introduced on the west coast from Alaska to San Francisco (Pfitzenneyer 1972; Lucy 1976).

MORPHOLOGY/IDENTIFICATION AIDS

The softshell clam has a thin, gray or chalky-white, egg-shaped shell

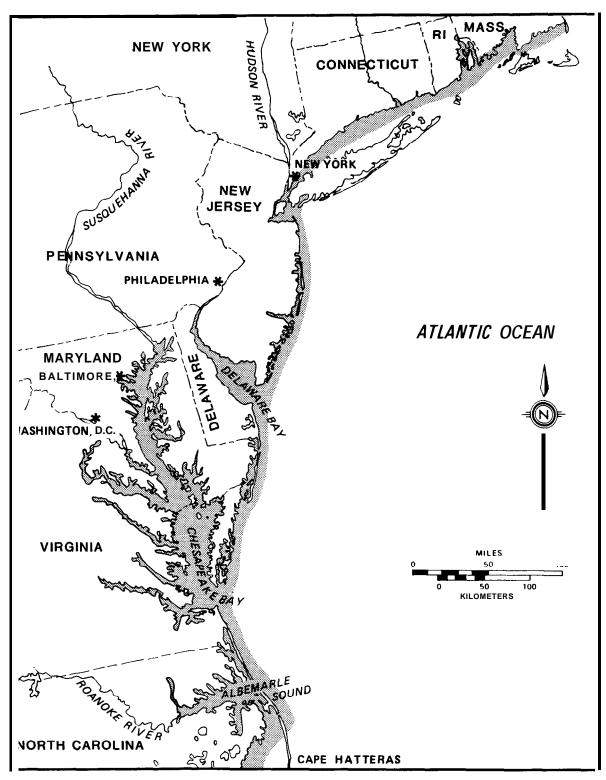


Figure 2. Mid-Atlantic coast distribution of softshell clams. This species is found the entire length of the mid-Atlantic region in bays and sounds, to a depth of about 9 m, in a minimum salinity of 5 ppt (Gosner 1978).

that gapes at both ends (Morris 1973; Gosner 1978). The brittle shell averages 75-100 mm in length, but sometimes reaches 150 mm The valve surface is roughened and covered with a dark brown periostracum The hinge of the left valve has an erect, spoon-like tooth, the chondrophore, which supports the resilium, the right valve has a corresponding heart-shaped pit (Gosner 1978). The siphons are fused into a rigid siphonal process that is too large to be completely withdrawn into the shell and is capable of great elongation (Purchon 1977).

REASON FOR INCLUSION IN SERIES

The softshell clam supplies the third most important commercial clam fishery in the United States. Meats of this species averaged 12% by volume, and 20% by value, of the connercial harvest from 1965 to 1975 (Ritchie 1976). In 1984, commercial landings totalled 7.9 million lb and were valued at \$19.8 million. Maine l andi ngs were 5.2 million lb. Massachusetts had 1.4 million lb, and Maryland had 931,000 lb; the Maryland figure represents a decrease from 1.9 million lb in 1983. The 5-year average (1979-1983) for the east coast fishery was 8.4 million lb (Thompson 1985).

Overfishing drastically can reduce the value of clam beds (see also "Fisheries"). Because of its near-shore habi tat, this valuable resource is easily endangered by pollution (see also "Envi ronnental **Requi rements** and Tolerances"). Mari cul ture efforts have been unsuccessful (Ritchie 1976).

During red tides caused by <u>Gonyaulax</u> <u>tamarensis</u>, paralytic shellfish poisoning (PSP) may result from consumption of softshell clams. The organisms do not harm the clams, but result in temporary loss of the fishery because they endanger humans. Red tides causing PSP seldom occur south of Cape Cod (Hanks 1963; Ritchie 1976).

LIFE HISTORY

Reproductive Physiology and Strategy

Softshell clans are dioecious and nonprotandrous (Brousseau 1978a). Shaw (1965) found no hermaphrodites in a sample of more than 800 clans; Lucy (1976) found 2 in a sample of 2,400. The sex ratio of clans 25-95 nm long was 1:1 (Brousseau 1978a); Lucy (1976) also reported a 1:1 sex ratio in adult clans.

Brousseau (1978a) found that female body size and oocyte production were correlated. Females less than 40 nm long were never gravid. Brousseau reported that a 60 nm female produced a mean of about 120,000 oocytes during a single breeding season (two spawning periods) at Gloucester, Massachusetts; this would make a lifetime production of about 1.5 million oocytes.

Reproductive processes for both males and females have been described "inactive," "active," "ripe, " as spawned, " "partially "spent" and (Ropes and Stickney 1965; Shaw 1965). Brousseau (1978a) preferred to divide the developmental into sequence "active" and "inactive" stages. Her active stage included developing (= active of Ropes and Stickney), ripe, and partially spawned phases; the inactive stage included spent and indifferent (= inactive of Ropes and Stickney). Criteria for determining each phase corresponded to those of earlier authors.

Spawni ng

There are two cycles of gonadal development per year in both male and female softshell clams in Chesapeake Bay (Shaw 1965; Lucy 1976). These gonadal cycles result in two spawning periods. These are mid-March through May and mid-October through November in the Chesapeake Bay in Virginia (Lucy 1976). Pfitzenmeyer (1965) described two periods of spawning in the Chesapeake Bay in Maryland, the first in May-June and the second in September-October.

Spawning depends upon water temperature; therefore its timing varies with latitude. Spring spawning in Chesapeake Bay occurs when the water temperature reaches 10 °C and may continue at water temperatures up to 20 °C; autum spawning occurs when water temperature has fallen from the summer high of 25 °C to 20 °C (Lucy 1976).

According to Brousseau (1978a), temperature is more important in timing gonadal development than in triggering release of gametes. She found that at Gloucester, Massachusetts, spawning occurred at a surface (1 m) water temperature of 4-6 °C in March-April, but at 15-18 °C in June-July.

Lucy (1976) noted that rapid changes in water temperature in spring detrimental to be gamete nav development. It takes about 60 days for the water to fall from the maximum summer temperature to the autum spawning temperature; the time from minimum winter temperature to the spring spawning temperature may be as little as 40-42 days. Lucy recorded 18%-23% of softshell clans that spawned in the spring when water temperature rose over a 62-day period; only 2%-4% spawned when spawning temperature was achieved in 40 days. Shaw (1965) also reported a spring spawning failure in Chesapeake Bay, although he was not able to determine the limiting factor.

Larvae

The fertilized egg takes about 12 h to develop into the planktonic trochophore larva in cold New England and probably less in the waters, waters of the mid-Atlantic warner Region (Hanks 1963). This top-shaped, ciliated larva feeds on suspended particles. Within the next 24-36 h the trochophore develops into the whi ch veliger larva, has two calcareous valves. This stage remains suspended in the water column by means of a ciliated velum and drifts in estuarine and ocean currents feeding phytopl ankton. Veligers on are important food for the larvae of a number of fish species. In samples collected at water depths of 1-17 m off the coast of Maine, the density of veligers was as high as 1,000 larvae/m^{*} (Anonymous 1983).

The veliger stage lasts for 2-6 weeks, depending on water temperature. The mean period that larvae spend in the water column before setting is shorter during the spring spawning (4 weeks) than during the autumn (6 weeks) in Chesapeake Bay. The rate of larval development is faster in spring because the water temperature is at the warmer end of the spawning temperature range (Lucy 1976).

Juveni l es

When the veliger reaches a length of about 200 µm, its shell thickens, a muscular foot replaces the velum, and a byssal gland develops (Hanks 1973; Perkins 1974; Lucy 1976). This late veliger (the "setting stage") settles to the substrate to become a juvenile A byssus (sticky thread) is clam secreted to anchor the young clam to the substrate. This may be retained until the clam is 7 mm long (Perkins 1974). Adul t habi ts are slowly acquired, and bysally attached young temporarily retain an active foot for locomption (Green 1975). Al though usually attached to the substrate by the byssus, the juvenile clam is able

to move and attach itself in a more favorable location (Hanks 1963).

Eventually the byssus is shed and the adult lifestyle adopted: the young clam burrows and becomes seden-The final settling location is tarv. usually a sandy bottom with less than 50% silt. Very young softshell clans apparently cannot tolerate highly silted substrates (Pfitzenneyer 1972). It took 35 days for a clam to grow to 2 mm and an additional 95 days to 12 mm Gloucester. reach at Massachusetts (Brousseau 1978a).

Clams up to 12 nm nove about considerably over the substrate, and only burrow down 1-2 cm This exposes them to wave action, and they are noved shoreward and concentrated at the break in the beach profile where the slope increases suddenly. The observed clumped distribution of juvenile clams is therefore, according to Lucy (1976), primarily due to hydrodynamics, rather than predation or other factors.

Young softshell clams may achieve a length of 30 mm by the first winter (Perkins 1974). Andrews (1970) reported that it takes 18 months from setting to steamer size in Chesapeake Bay; according to Hanks (1963), the acceptable commercial size of 5 cm is achieved in 1.5-2 years in the same area.

Adults

Maturity may be achieved in 5 years, and clams may reach 15 cm at an age of 8 years. The lifespan has been given as 10-12 years or, rarely, as many as 19 years (Perkins 1974; Brousseau 1978a). However, internal shell growth lines indicate a lifespan of as many as 28 years (MacDonald and Thomas 1980).

Adult softshell clams inhabit sandy, sand-mud, or sandy-clay bottoms

of bays and inlets. Density is usually six to eight clams per square foot; it is highest at depths of 3-4 m, temperatures less than 28 °C and salinities not less than 4-5 ppt (Pfitzenmeyer and Drobeck 1963; Lucy 1976). Adult clams burrow as far as 30 cm into the sediment, but the siphonal process extends to the sediment surface (Kennedy and Mihursky 1971).

COMMERCIAL AND SPORT FISHERIES

Fi sheri es

The softshell clam is a valuable conmercial species (see also "Reason for Inclusion in Series") and is also harvested recreationally in New England. It is a popular delicacy when fried, steamed in broth, or baked in fire pits under seaweed (Hanks 1963; Lucy 1976).

Softshell cl ans have been harvested connercially by hand on the tidal flats of New England since the mi d- 1800' s. first commercial The fishery began with a demand for salted clams to be used as bait by cod fishermen on the Grand Bank; more lately, fresh, frozen. and canned clams have been an important consumer item (Hanks 1963). The hydraulic escalator dredge, which efficiently harvests Subtidal clams, was introduced in 1951 (Ritchie 1976). Thi s allowed commercial harvesting in the Chesapeake Bay, and the Maryland fishery began to develop rapidly, reaching a peak of 7.9 million lb in 1969 (Lucy 1976; Ritchie 1976). A connercial fishery never developed in Virginia because the best clam beds are in oyster areas; oystermen claim that the escalator dredge silts over the oysters (Lucy 1976).

The New England beds were overharvested in the late 1940's, and declined from 15 million lb in 1940 to

2 million lb in 1958 (Lucy 1976: Ritchie 1976). The decline is also partly attributed to predation by crabs (Hanks 1963). Between 1956 and 1970 the Maryland catch exceeded that of New England, but in 1970 and 1971 the Maryland beds also showed signs of overfishing (Ritchie 1976; Lucy 1976). In June 1972 Tropical Storm Agnes decimated the Maryland clam beds (see also "Temperature" and "Salinity"); mortality was as high as 90% in some upper bay areas (Lucy 1976). Δ successful spawn in the autumn led to recovery; rapi d however. **Maryl and** closed its beds in 1973 because of high levels of bacteria (Chesapeake **Research Consortium** Inc. 1976). In 1975 Maryland landed 1 million lb; New England harvested 7.5 million lb.

In the Maryland Chesapeake Bay acceptable conmercial size for softshell clams is 51 nm (Hanks 1963), and the maximum allowable catch is 40 bu per day (Andrews 1970).

Population Dynamics

Larval softshell clams are among the mre abundant plankters i n In sedentary bivalves. estuaries. settlement of recently metamorphosed planktonic larvae is the only significant source of recruitment. Sizedistributions frequency show that recruitment of young represents a large proportion of the population, but average settling rates of juveniles are low. **Observed** survivorship at Jones River, Massachusetts, was less than 0.1% of the estimated egg production (Brousseau 1978a): survivorship follows an exponential decline (Figure 3).

Therefore, in the life history of this species, high fecundity is offset by high mortality during pelagic life, metamorphosis, and early settlement (Brousseau 1978b). Because spawning cycles in which the greatest number of oocytes were released did not correlate with the periods of highest recruitment, Brousseau considered that

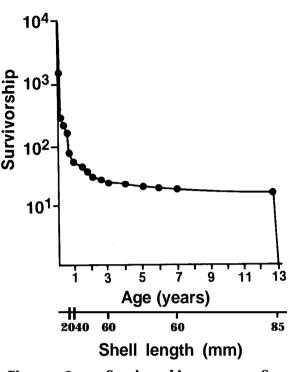


Figure 3. Survivorship curve for softshell clams at Gloucester_ Massachusetts. (after Brousseau 1978b)

sources of mortality (predation, disease) and the character of the substrate were more important in explaining fluctuations in recruitment than was variability in fecundity.

٩.

The numbers of seed clams that set at Gloucester Point and Fox Point, Virginia, were reported to he $114-431/m^2$ $133-578/m^2$, and respectively (Lucy 1976). A good set (3,000/m²) yields sufficient clam $(100-200/m^2)$ densities to he consi dered commercially productive. Lucy has shown that predation and stress from thermal and osmotic tolls on fluctuations exact heavy newly set bivalves. In the York River Virginia, he found 65%-100% in reduction in density of fall-spawned juveniles by the next summer; the lower figure occurred only once.

Adult population densities vary according to natural mortality and commercial harvesting. Estimates of fishing mortality of adults in Massachusetts have been reported by Hruby (1981) to be 50%-60% of the population, or 3.2 million total animals (2,000 bu). In Massachusetts, any clam over 51 mm (2 inches) may be harvested: this effectively reduces the lifespan to 2 years and may endanger the long term stability of ′the ∣ resource (Brousseau 1978a). Natural mortality rates decrease with size and age. Mortality in fall and winter may be considerably lower than in summer, because predators become inactive (Brousseau 1978b).

Factors influencing growth of softshell clans include seasonal availability of phytoplankton, water currents, clam density, mudflat topography, sediment type, tidal level, water temperature, and spawning activity (Anonymous 1983). Most rapid growth occurs in sediments which are easily penetrated (not coarse gravel or hard clay), when clans are not spawning, and when density is less than 25 clams per square foot. Growth slows as ϵ ams get larger.

In addition to the use of annular ring measurements and mark-recapture methods for determining growth rates, Brousseau (1979) used the von Bertalanffy equation, which relates age and linear size:

$$L = a (1 - be^{-Kt})$$

where L = linear size, t = age in any convenient time unit, and a, b, and k = constants. Plotted results (Figure 4) are decaying exponential curves.

ECOLOGICAL ROLE

Feeding Habits

Adult softshell clams feed by filtering microscopic particles of organic material, including detritus

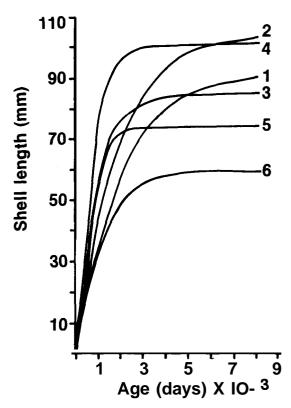


Figure 4. Von Bertalanffy growth curves for softshell clams from the Bay of Fundy (1), Georgetown Island, Maine (2), Gloucester, Massachusetts (3), Monomoy Point, Massachusetts (4), San Juan Island, Washington (5), and Roskilde Fjord, Denmark (6) (after Brousseau 1979).

and plankton, suspended in seawater. Coe and Turner (1938) suggested that softshell clans depend on abundant plankton before and during spawning to produce adequate gametes. Softshell clams can also absorb and use dissolved organic material, although its importance has been difficult to estimate (Stewart 1978).

Organic materials are drawn in through the inhalent siphon where branched cilia strain out suspended particles as small as 2 pm in diameter. Mucus, secreted by the mantle, gills, and visceral mass, collects the incoming particles, which are carried to the mouth by cilia. At the mouth, the labial palps sort and reject large particles. Digestion begins in the stomach and continues intracellularly in the digestive gland. Waste materials are expelled through the exhalent siphon (Anonymous 1983).

Predators

Most predation on softshell clams is on the larvae and juveniles. In Chesapeake Bav. the jellyfish Chrysaora quinquecirrha and the conb jelly Mnemiopsis leidyi are efficient feeders on the planktonic larvae of bivalves (Holland et al. infaunal 1980). According to Andrews (1970) cypri nodont fishes are voracious feeders on bivalve larvae in ponds and shallow areas.

Serious invertebrate predators on juveniles in the lower Chesapeake Bay include the oyster drill Urosalpinx cinerea, the thick-lipped oyster drill several kinds of flatworm <u>Stylochus</u> Eupleura caudata, crabs. and the Less important predators ellipticus. in the mid-Atlantic Region include the starfish Asterias, the horseshoe crab Linulus polyphemus, the channel ed whelk Busycon canaliculatum and the lobed moon snail Polynices duplicatus (Andrews 1970; Lucy 1976; Ritchie 1976).

The most important invertebrate predator on softshell clams north of Cape Cod is the green crab, Carcinus menas (Hanks 1963; Ritchie 1976; Anonymous 1983); this species ranges southward into New Jersey. The blue Callinectes sapi dus, whi ch crab. ranges southward from Cape Cod, replaces the green crab as a major predator on clams in Chesapeake Bay (Andrews 1970; Lucy 1976; Holland 1980; Blundon and Kennedy et al. 1982a).

Lucy (1976) strongly implicated blue crabs as the major factor contributing to mortality of juvenile clams. In one experiment, he took three $145-cm^2$ cores and found the density of clams 4-18 mm long to be $4,360-6,000/m^2$; 1 month later, four cores contained no clams, but broken shells were scattered on the sediment. Lucy considered the blue crab to be the most important predator on softshell clams for two reasons: abundance and ability to dig down 6-12 cm into the substrate.

Al though bl ue crabs bury in the mud during themselves the winter, which allows the fall spawn to establish in their absence, the juveniles cannot dig deeply enough to avoid predation the following spring. Lucy found juveniles of length 22-49 mm in July to be buried 6-16 cm

Working in the Maryland Chesapeake Bay, Blundon and Kennedy (1982b) found the fall set to be buried below 10 cm by the next May, and to achieve maximum burial (25 cm) by June-July. They showed that clams below 10 cm were foraged by blue crabs less efficiently than were those closer to the surface.

Although invertebrate predation has been cited as the major factor determining post-settling survival of softshell clams, predation by fish may also be important. Kelso (1979) showed that on intertidal mudflats in Essex Bay, Massachusetts, predation by munnichogs (<u>Fundulus heteroclitus</u>) may equal or exceed that by invertebrates for clams less than 12 mm long.

Bottom dwelling fish also prey on Spot (Leiostomus softshell clans. xanthurus) the most abundant are predacious fish which feed on infauna nesohal i ne regions in of the Chesapeake Bay (Holland et al. 1980). As shown by stomach content analysis, softshell clams are the preferred food of the cownose ray (Rhinoptera Merriner and Smith 1979). bonasus; The American eel (Anquilla rostrata) was found to subsist substantially softshell clams (Wenner on voung and Musick 1975); winter flounder

(<u>Pseudopleuronectes americanus</u>) also eat them (Gosner 1978).

Birds and mammals that prey on the mid-Atlantic region clams in (Larus include herri ng gulls argentatus), diving ducks such as the canvasback (Aythya valisineria) and oldsquaw (Clanqula the hyemalis), tundra swans (Cygnus columbianus), lotor; and raccoons (Procyon MacGinitie and MacGinitie 1968; Gosner 1978; Holland et al. 1980).

Competitors

No data concerning intraspecific competition among softshell clams are available. Since adults are randomly distributed, there seems to be no territoriality (Perkins 1974).

On a Maine tidal flat, Gemma gemma has occurred with Mya for more than 1,000 years (Bradley and Cooke 1959). Mya is numerically dominant in the muddy areas, Gemma in the sandy areas. Bradley and Cooke found the two species to be incompatible because of competition for food "or Sanders for some other reason. " (1962)that et al. thought in popul ati ons Massachusetts. large of this small species excluded the larger softshell clams by consuming Kennedy and all available food. Mihursky (1971) noted that the greater resistance of Gemma to high temperature might allow this species to occupy habitat vacated by the less tolerant Mya, thus precluding resettlement. Thermal discharge from power plants into Chesapeake Bay in summer might therefore influence Gemma-Mya competitive interaction.

Holland et al. (1980) suggested that competition has a relatively uninportant role in determining the structure of Chesapeake Bay infaunal communities, because he thought that resources are probably rarely, if ever, limiting.

Parasites

Observed incidence of parasites is low (Hanks 1963). The pea crab, considered an usually internal has been reported to be an commensal, endoparasite of adult softshell clams (Ricketts and Calvin 1968). MacGinitie MacGinitie (1968)and reported <u>Malacobdella</u> grossa, a small, white. fluke-like nemertean, in the include the sporocyst and cercaria stages of vonice stages of various trematodes such as Gymophallus, Cercana myae, and (Sindernan Himasthla quissetensis 1970), and a ciliate, Tri chodi na myicola (Hanks 1963).

The incidence of observed disease is low and probably does not affect clam production (Hanks 1963; Ritchie 1976). pathological Several conditions have been observed: "water belly," which causes watery, thin meats unfit for market and may be due to a nutritional deficiency, parasite, or disease (Hanks 1963); neoplasia, an uncontrolled new growth of tissue which may be benign or malignant; haemocytic proliferation, an increase in blood cells; hypoplasia, defective incomplete development: or hvperplasia, an increase in the number of cells which ceases when the stimulus and lipofucsin, is removed: fatty pignents which may be related to degenerating parasites (Walker et al. 1981).

Recent investigators have been interested in a possible correlation pollution and increased between di sease. Walker et al. (1981) compared the incidence of five pathological conditions (neoplasia, haemocytic proliferation, hypoplasia, hyperplasia, lipofucsin) in softshell clams from 17 areas on the U.S. east They could not infer cause and coast. effect from their data, which seemed to indicate a relationship between the pollution histories of the areas and the incidence of pathology in soft-Although neoplasia was shell clams.

found in both clean and polluted environments, occurrence of both neoplasia and hyperplasia affecting more than 10% of the clam population was found more often in areas impacted with refined petrochemicals.

Brown (1978) reported on a survey of diseases, which he divided into disturbances of three categories: growth hyperplasia, (neoplasia, hypoplasia): reaction to injury (haemocytosis, inflammation); and (bedsonia, parasites protozoa, metazoa, "accumulation of orange-brown Prevalence of bodies"). these conditions varied between sites, suggesting an environmental influence.

ENVIRONMENTAL REQUIREMENTS AND TOLERANCES

Temperature

The most important factor in growth and reproduction of softshell clams is temperature (see also "Life History"). Stewart and Banford (1976) found that uptake of the dissolved amino acid L-histidine by clams 80-100 mm long increased with increasing Respiratory rate also temperature. with temperature; vari ed directly however, high temperatures (30 °C)metabolism of colddepressed acclimated clams (Kennedy and Mihursky 1972).

In pri nci pal components а anal vsi s. Appeldoorn (1983) found "northness" to account for the most variation in clam growth among 25 sites from Nova Scotia to Maryland. He found a distinct latitudinal trend, with growth decreasing toward the north. Temperature, tidal height, tidal position, and substrate all systematically varied with latitude, but temperature was the dominant factor

Softshell clans are eurythermal (have a wide tolerance range for temperature; Perkins 1974; Loi and Wilson 1979). Overwintering clams can survive temperatures below freezing (Ricketts and Calvin 1968). The 24-h LC₅₀ values for summer-acclimated clams were 32.5-34.4 °C (Kennedy and **Mi hursky** 1971). As temperature approached the upper lethal limit. a 1 °C increase often made the difference between total mortality and none (Kennedy and Mihursky 1971).

Juveniles up to 15 mm long have significantly higher heat tolerance than do adult clams (Kennedy and Mihursky 1971, 1972). This tolerance is an adaptation for surviving at or near the sediment surface, where temperatures are higher. During times of short-term natural heat stress, adult clams survive by withdrawing the siphons and living anaerobically in the cooler mud (Kennedy and Mihursky 1971). In the Virginia Chesapeake Bay at Gloucester Point, the summer water temperature is potentially lethal near the low watermark (33-35°C), but the temperature 15 cm into the sediment is never over 30.6 °C (Lucy 1976). It is partly due to high temperature stress on the juveniles that softshell clams in the southern part of their range are not intertidal as in the northern part (Pfitzennever and Drobeck 1963).

Anderson (1978) found that subtidal clams in Maine, if acclimated to warm water, were metabolically tem perature independent from 10-25 °C. He also found that Subtidal and high intertidal clams were better able to withstand high (25 °C) temperature than low to mid-intertidal clams. Kennedy and Mihursky (1972) also found temperatures, older clams compensated as effectively as did younger.

<u>Salinity</u>

According to Holland et al. (1980), salinity is the major environmental factor controlling presence of Chesapeake _{Bay} infaunal species. Softshell clams are widely euryhaline

1

(Perkins 1974), being primarily marine in the northern part of their range and estuarine in the southern (Pfitzenmeyer 1965).

The estuarine habitat in which the softshell clam lives is constantly exposed to changes in salinity from about 10 to 25 ppt, mainly as a result of freshwater runoff. Under normal conditions, salinity fluctuations do not have a deleterious effect on softshell clams, which are isoconformers (Stewart and Bamford 1976). No softshell clams died when they were held at 27 ppt, then conditioned to 12.5 ppt, and finally subjected to a reduction in salinity of 2.5 ppt per week to a final salinity of 2.5 ppt (Lucy 1976). However, rate of feeding decreased as salinity fell from 31 ppt and ceased at 4 ppt (Perkins 1974). Stewart and Bamford (1976) reported a significant reduction in uptake of two amino acids by adult clams when salinity was reduced to 75%, 50%, 25%, and 10% of the 34 ppt in which they had been collected.

Small clams are less tolerant of low salinity than larger ones. When placed in freshwater, clams 2-4 mm succumb within 30-40 h, but clams over 20 mm survive more than 50 h. Within their tolerance limit of 4 ppt, clams can survive a change of 18 ppt in a few minutes (Perkins 1974).

Low salinity coupled with high temperature can cause mass mortality of softshell clams. This was seen in Storm Agnes 1972. after Tropical dropped large amounts of rain (over 12 cm throughout the watershed; 45 cm in isolated areas) and brought high air temperature, killing an estimated 90% of the clam population in some areas of the Chesapeake Bay (Chesapeake Research Consortium 1976; Merrimer and Smith 1979). Lucy (1976) measured salinities of 2-6 ppt for 1 week at locations in the Virginia various portion of the bay; subsurface water temperatures in the nearshore zone were 24-25 °C.

Substrate

Within a salinity zone, substrate is a primary determinant of the distribution and abundance of infaunal species (Holland et al. 1980). Softshell clams inhabit stiff sands and muds which will not collapse against the shell valves when they are closed (Perkins 1974: Lucv 1976: Purchon Appeldoorn (1983) found that 1977). sediment coarser and grainier than silt or clay was beneficial to growth; it allowed ample water percolation and drainage and was associated with a good current regime. Loi and Wilson (1979) reported more clams on substrate with a high sand/clay ratio and low organic content than on substrate with high clay and organic content.

In laboratory flow-through experiments on mud, sand, gravel, and in nets, Newell and Hidu (1982) found significant differences in shell length, dry meat weight, chondrophore growth increment, and percent shell weight. Growth was more rapid in finer sediments than in coarser sediments or in nets; this might have been partly due to food availability.

Oxygen and pH

The softshell clam is little affected by oxygen fluctuations. Juvenile and adult stages are able to withstand long periods of anaerobiosis. At 14 °C, adult clams use 30-40 μ l of oxygen per gram of body weight per hour. Under experimental conditions they can live for 8 days in a medium lacking free oxygen; they show no adverse effects after being placed back into normal environmental conditions, except for a decrease in stored glycogen and an increase in metabolic rate (Ricketts and Calvin 1968).

Clams normally use 3%-10% of available dissolved oxygen, but after 21 h of anaerobiosis, as may occur during low tide, the ventilation current increases. Normal levels are not restored for 3-4 h; meanwhile, oxygen debt causes oxygen use to increase to 25% (Van Dam 1935, cited by Nichol 1967).

Digestion and absorption are not adversely affected by decreasing pH when the shell is closed for periods of time (Stewart and Banford 1976). In laboratory experiments, uptake of L-alamine was not significantly different over a pH range of 6.2-8.8.

Pollutants

The shallow water habitat of the clam is especially vulnerable to pollution from urban and industrial development. Because the adults are sedentary, repopulation of destroyed clam beds requires several years for sufficient larval recrui tnent and In southern New England, growth. pollution urbani zati on and have resulted in the closure of numerous tidal flats to shellfishing (Whitlach 1982). For example, 30% of softshell clam beds at Gloucester. Massachusetts, were nonharvestable in 1980 because of discharge of untreated This was estimated as a sewage. \$332,400 per year loss to the comunity (Hruby 1981). Maryl and's Chesapeake Bay beds were also closed in 1973 because of a high coliform count: it is not known whether this was due to Tropical Storm Agnes or sewage pollution (Chesapeake Research **Consortium** Inc. 1976).

Chlorine is used as a disinfectant of sewage effluent and as a biocide to combat fouling of condenser tubes in steam electric power plants. Modern facilities frequently are located near estuaries and the ocean, and meroplankton such as clam larvae may be circulated through the cooling systems, thus coming into contact with this chemi cal. Larvae near the outfall al so be exposed. nay Roosenburg et al. (1980) reported direct relationships between mortality and both increasing concentration of chlorine-produced oxidants (CPO) and increasing exposure time. Setting (pediveliger) larvae were more tolerant than were young (straighthinge veliger) larvae.

Baltimore Harbor, a tributary of Chesapeake Bay, the northern has received and is receiving large quantities of chemical pollutants. Tsai et al. (1979) found lead. arsenic. chromi um zinc, copper, PCB's, and hexane extracts in the harbor sediments. At five stations the sediments were toxic enough to produce 50% nortality in softshell clams within 24 h. These investigators reported that clams can contract for a finite time to reduce the surface area exposed to a toxin or reduce the rate of pumping water through the gills.

Bioassays were conducted for copper, zinc, nickel, manganese, and lead in raw seawater under ambient summer conditions (30 ppt salinity, 22 °C, pH 7.95, dissolved oxygen above 4.0 mg/l) by Eisler (1977). The 168-h LC₅₀'s (mg/l) were as follows: Cu. 0.035; Cd, 0.150; Zn, 1.55; Pb, 8.80: Mh. 3.00: and Ni, 50.00. Additional tests for zinc and cadmium at 30 ppt at 17.5 °C in winter showed that survival of clams increased with decreasing temperature.

The hydrocarbons DDT, dieldrin, endrin, a-endosulfan and β -endosulfan all affect the rate of contraction of isolated clam ventricles. Effects range from reduction of amplitude to complete arrest, depending on the concentration and chemical (Roberts 1975).

Softshell clams are more seriously affected by oil pollution than other co-occurring commercial shellfish. Effects may be outright death, gonadal tumors, or stunting of growth. The threat is most serious in the Chesapeake Bay because of thermal stress at the southern limit of their distribution (Rose 1974).

Ecological, morphological, and characteri sti cs behavioral make softshell clams particularly subject to the deleterious effects of oil They tend to live in fine spills. sediments, in a low-energy environment where oil persists for long periods An immediate spill. after а consequence of spilled oil is the snothering of clans' burrows, which reduces oxygen levels and promotes bacterial action (Thomas 1973). The siphons of the softshell clam prevent it from completely closing its shell; consequently the mantle and gills are constantly exposed to sediments and interstitial water. Since food is obtained from the boundary water, which is in intimate contact with the any oil leaching sediment surface, from the sediment is taken in by the clam (Gilfillan and Vanderneul en 1978).

In 1972 at Casco Bay, Maine, oiled clams showed marked reduction in metabolism and growth for 3 years after a spill. In Seaport, Maine, growth, survival, and recruitment were reduced for up to 5 years after a spill (Gilfillan and Vandermeulen 1978). Shortly after a Bunker C oil spill, MacDonald and Thomas (1980) compared clams in the polluted area with those in an unpolluted 'area. They repeated the comparison 9 years later and found growth to be retarded by 2-5 years in the oiled clams.

Petroleum hydrocarbons at rates up to 200 µg/g tissue were found in clams by Gilfillan and Vandermeulen When compared to controls, (1978). these clams exhibited decreased tissue and shell growth and carbon flux. Crude and refined hydrocarbons in increasingly greater concentrations increase mucus secretions and decrease Increased mucus tactile response. production drains the energy reserves of clams, clogs the gills and mantle cavity, and disrupts the normal feeding mechanism Petroleum hydrocarbons also affect respiration; very low concentrations cause a doubling of the respiratory rate, but high concentrations cause depression of the rate. Gill cilia can remove oil globules of 1,030 µm in diameter from sea water, and handle the globules in the same manner as food and detritus particles (Fong 1976). An increase in respiratory rate increases filtration and therefore mortality.



•

LITERATURE CITED

- Anderson, G.1978.Metabolic rate,
temperaturetemperatureacclimationand
resistanceresistancetohightemperaturesoft-shellclamMyaarenaria,affectedbyshorelevel.Comp.BiochemPhysiol.61(3A):433-438.
- Andrews, J. D. 1970. The mollusc fisheries of Chesapeake Bay (USA).
 Mr. Biol. Assoc. India, Proc. Symp. Mollusca. Pt. 3:847-856.
- Anonynous. 1983. Increasing clam harvests in Maine: a practical guide. Maine/New Hampshire Sea Grant College Program, University of Maine, Orono, and Maine Department of Marine Resources. 61 pp.
- Appeldoorn, R.S. 1983. Variation in the growth rate of Mya arenaria and its relationship to the environment analyzed as through pri nci pal components anal ysi s the w and parameter of the von Bertalanffy equation. U.S. Natl. Mar. Fish. Serv. Fi sh. Bull. 81(1):75-84.
- Blundon, J.A., and V.S. Kennedy. 1982a. Mechanical and behavioral aspects of blue crab. <u>Callinectes</u> <u>sapidus</u> (Rathbun), predation on <u>Chesapeake Bay bivalves. J. Exp. Mar. Biol. Ecol. 65:47-65.</u>
- Blundon, J.A., and V.S. Kennedy. 1982b. Refuges for infaunal bivalves from blue crab, <u>Callinectes</u> <u>sapidus</u> (Rathbun), predation in Chesapeake Bay. J. Exp. Mar. Biol. Ecol. 65:76-81.
- Bradley, WH. and P. Cooke. 1959. Living and ancient populations of the clam Gemma gemma in a Maine

coast tidal flat. U.S. Fish Wildl. Serv. Fish. Bull. 137:304-334.

- **D.** J. 1978a. Brousseau, Spawni ng cycle, fecundity, and recruitment in a population of soft-shell clam Mya arenari a, from Cape Ann, Massachusetts. **U. S.** Natl. Mar. Fish. Serv. Fish. Bull. 76(1):155-166.
- Brousseau, D. J. 1978b. Population dynamics of the soft-shell clam Mya <u>arenaria.</u> Mar. Biol. (Berl.) 50:63-71.
- Brousseau, D.J. 1979. Analysis of growth - rate in <u>Mya</u> <u>arenaria</u> using the von Bertalanffy equation. Mar. Biol. (Berl.) 51:221-227.
- Brown, R.S. 1978. A disease survey of New England soft-shell clams, <u>Mya</u> <u>arenaria</u>. Proc. Natl. Shellfish. Assoc. 68:75. (Abstr.).
- ChesapeakeResearchConsortium,Inc.1976.The effects of Tropical StormAgnesontheChesapeakeBayestuarinesystemChesapeakeRes.Consort.Publ.54.639pp.
- Coe, W.R., and H.J. Turner, Jr. 1938. Development of the gonads and gametes in the soft-shell clam (Mya arenaria). J. Morphol. 62:91-111.
- Eisler, R. 1977. Acute toxicities of selected heavy metals to the soft-shell clam <u>Mya</u> <u>arenaria</u>. Bull. Environ. Contam. Taxicol. 17(2):137-145.
- Fong, W.C. 1976. Uptake and retention of Kuwait crude oil and its effects on oxygen uptake by the

soft-shell clam <u>Mya</u> <u>arenaria</u>. J. Fish. Res. Board Can. <u>33:2774-2780</u>.

- Gilfillan, E.S., and J.H. Vandermeulen. 1978. Alterations in growth and physiology of softshelled clams, <u>Mya arenaria</u>, chronically oiled with Bunker C from Chedabucto Bay, Nova Scotia 1970-76. J. Fish. Res. Board Can. 35:630-636.
- Gosner, K.L. 1978. A field guide to the Atlantic seashore. Houghton Mifflin Co., Boston. 309 pp.
- Green, J. 1975. The biology of estuarine animals. University of Washington Press, Seattle. 401 pp.
- Hanks, R.W 1963. The soft-shell clam U.S. Fish Wildl. Serv. Fish. Circ. 162. 16pp.
- Holland, A. F., N. K. Mountford, M.H. Hiegel, K.R. Kauneyer and J.A. Mihursky. 1980. Influence of predation on infaunal abundance in upper Chesapeake Bay, USA. Mar. Biol. (Berl.) 57:221-235.
- Hruby, T. 1981. The shellfish resource in a polluted tidal inlet. Environ. Conserv. 8(2):127-130.
- Kelso, WE. 1979.Predation on soft-
shell clams, Mya arenaria, by the
common munnichog, Fundulus
heteroclitus.
2(4): 249-254.Kelso, WE. 1979.Predation on soft-
arenaria, by the
Estuaries
- Kennedy, V.S., and J. A. Mihursky. 1971. Upper temperature tolerances of some estuarine bivalves. Chesapeake Sci. 12(4):193-204.
- Kennedy, V.S., and J.A. Mhursky. 1972. Effects of temperature on the respiratory metabolism of three Chesapeake Bay bivalves. Chesapeake Sci. 13(1):1-22.
- Light, S.F. 1967. Intertidal invertebrates of the central California coast. S.F. Light's laboratory and field text in invertebrate zoology.

Rev. by R.I. Smith, F.A. Pitelka, D.P. Abbott, and F.M Weesner. University of California Press, Berkeley. 446 pp.

- Loi, T.N., and B.J. Wilson. 1979. Macroinfaunal structure and effects of thermal discharges in a mesohaline habitat of Chesapeake Bay, near a nuclear power plant. Mar. Biol. (Berl.) 55(1):3-16.
- Lough, R.G. 1975. A reevaluation of the combined effects of temperature and salinity on the survival and growth of bivalve larvae using response surface techniques. U.S. Natl. Mar. Fish. Serv. Fish. Bull. 73(1):86-94.
- Lucy, J.A. 1976. The reproductive Mya arenaria L. cycle of and distribution of juvenile clams in the upper portion of the nearshore zone of the York River, Virginia. Master's Thesis. The College of William and Mary, Virginia Institute of Marine Science, Gloucester Point. 131 pp.
- MacDonald, B.A., and M.L.H. Thomas. 1980. Aae determination of the soft-shell- clam <u>Mya</u> arenaria using shell internal growth lines. Mar. Biol. (Berl.) 58:105-109.
- MacGinitie, G.E., and M. MacGinitie. 1968. Natural history of marine animals, 2nd ed. McGraw-Hill Book co., New York. 523 pp.
- Merriner, J.V., and J.W. Smith. 1979.A report to the oyster industry ofVirginia on the biology and manage-ment of the Cownose ray (RhinopterabonasusMitchill)inlowerChesapeake Bay.Virginia Inst. Mar.Sci.Sch.Mar.Sci.,College ofWilliam and MarySpec.Mar.Sci.OceanEngineer.216.
- Morris, P.A. 1973. A field guide to the shells of the Atlantic and Gulf coasts and the West Indies, 3rd ed. Houghton Mifflin Co., Boston.

- Newell, C.R., and H. Hidu. 1982. The effects of sediment type on growth rate and shell allometry in the soft-shelled clam <u>Mya</u> <u>arenaria</u> L. J. Exp. Mar. Biol. Ecol. <u>65(3):285-295</u>.
- Nicol, J.A.C. 1967. The biology of marine animals, 2nd ed. Sir Isaac Pitman & Sons, Ltd., London. 699 pp.
- Perkins, E. J. 1974. The biology of estuaries and coastal waters. Academic Press, New York. 678 pp.
- Pfitzenneyer, H.T. 1965. Annual cycle of gametogenesis of the softshelled clam, <u>Mya</u> arenaria, at Solomons, Maryland. Chesapeake Sci. 6:52-59.
- Pfitzenneyer, H.T. 1972. Tentative outline for inventory of molluscs: <u>Mya arenaria</u> (soft-shell clam). Chesapeake Sci. 13(Suppl.):182-184.
- Pfitzenneyer, H.T., and K.G. Drobeck. 1963. Benthic survey for populations of soft-shelled clans., <u>Mya</u> <u>arenaria.</u> Chesapeake Sci. <u>4(2):67-74.</u>
- Purchon, R. D. 1977. The biology of the mullusca. Pergamon Press, Oxford. 560 pp.
- Ricketts, E.F., and J. Calvin. 1968. Rev. by J.W Hedgepeth. Between Pacific tides, 4th ed. Stanford University Press, Stanford, Calif. 614 pp.
- Ritchie, T. P. 1976. The U.S. clam industry. Univ. Del. (Newark) Sea Grant Publ. DEL-SG-26-76. 119 pp.
- Roberts, D. 1975. Sublethal effects of chlorinated hydrocarbons on bivalves. Mar. Pollut. Bull. (Woods Hole) 6(2):20-23.
- Roosenburg, WH, J.C. Rhoderick, R.M Block, V.S. Kennedy, and S.M Vreenegor. 1980. Survival of <u>Mya</u> <u>arenaria</u> larvae (Mullusca: Bivalvia)

exposed to chlorine-produced oxidants. Proc. Natl. Shellfish Assoc. 70(1):105-111.

- Ropes, J.W., and A.P. Stickney. 1965. Reproductive cycles of <u>Mya</u> <u>arenaria</u> in New England. Biol. Bull. (Woods Hole) 128(2):315-327.
- Rose, C.D. 1974. Petroleum in the estuary. Univ. M1. (Solonons) NRI Spec. Rep. 5. 15 pp.
- Sanders, H.L., E.M. Goudsnit, E.L. Mills, and G.E. Hanpson. 1962. A study of the intertidal fauna of Barnstable Harbor, Massachusetts. Linnol. Oceanogr. 7:63-79.
- Shaw, W.N. 1965. Seasonal gonadal cycle of the male soft-shell clam, <u>Mya</u> arenaria, in Maryland. U.S. Fish Wild. Serv. Spec. Sci. Rep. Fish. 508. 3 pp.
- Sindermann, C. J. 1970. Principal diseases of marine fish and shellfish. Academic Press, New York. 369 pp.
- Stewart, M.G., and D.R. Banford. 1976. The effect of environmental factors on the absorption of amino acids by isolated gill tissue of the bivalve <u>Mya</u> <u>arenaria</u> (L). J. Exp. Mar. Biol. Ecol. 24:205-212.
- Stewart, M.G. 1978. The uptake and utilization of dissolved amino acids by the bivalve <u>Mya</u> <u>arenaria</u> (L.).
 Pages 165-176 <u>in</u> D.S. McLusky and J.
 Berry, eds. Physiology and behavior of marine organisms. Pergamon Press, New York.
- Thomas, M.H. 1973. Effects of Bunker C oil on intertidal and lagoonal biota in Chedabucto Bay, Nova Scotia. J. Fish. Res. Board Can. 30:83-90.
- Thompson, B. G. 1985. Fisheries of the United States. 1984. U.S. Natl. Mar. Fish. Serv. Curr. Fish. Stat. No. 8360. 121 pp.

- Tsai, C.-F., J. Welch, K.-Y. Cheng, J. Shaeffer, and L.E. Cronin. 1979. Bioassay of Baltinore Harbor sediments. Estuaries 2(3):141-153.
- Walker, H.A., E. Lorda, and S.B. Saila. 1981. A comparison of the incidence of five pathological conditions in soft-shell clams, <u>Mya</u> <u>arenaria</u>, from environments with various pollution histories. Mar. Environ. Res. 5(2):109-123.
- Wenner, C.A., and J.A. Musick. 1975. Food habits and seasonal abundance of the American eel. <u>Anguilla</u> <u>rostrata</u>, from the lower Chesapeake Bay. Chesapeake Sci. 16(1): 62-66.
- Whitlach, R. B. 1982. The ecology of New England tidal flats: a community profile. U.S. Fish Wildl.
 Serv. Biol. Serv. Program FWS/OBS-81/01. 125 pp.

PAGE Biological Meport 82(11.68)^ The and Sader Species Profiles: Life Histories and Environmental Requirements of Coastal Fishes and Invertebrates 5 Md.Atlantic)Softshell Clam 4 Andredo 6 Barbara J. Abraham and Perian L. Billon 7 Parterning Organization Nems and Address 10 Andredo 8 Barbara J. Abraham and Perian L. Billon 11 Automa Organization Nems and Address 10 National Weillands Research Center U.S. Dept. of the Interior 9.6 Pish and Wildlife Service Witerways Experiment Station U.S. Army Corps of Engineers report No. TR EL-82-4 13 A torget and the soft shell clam supports the third most valuable connercial clam fishery in the United States. Density is highest at depths of 3-4 m temperatures less than 28 °C, and salinities greater than 3 ppt. Its near-shore habitat makes it easily threatened by polution.'. Clam beis in some places have been closed because of contamination by bacteria. Softshell clam supports the third most valuable connercial clam fishery in the United States. Density is highest at depths of 3-4 m temperatures less than 28 °C, and salinities greater than 3 ppt. Its near-shore habitat makes it easily threatened by polution.'. Clam beis in some places have been closed because of contamination by bacteria. Softshell clam spaws in spring (sometimes in early summer) and again in fall. In 36-48 h after fertilization, a pelagic veliger larva develo	272-101			
Species Profiles: Life Histories and Environmental requirements August 1996 (Md-Atlantic):-Softshell Clam August 1996 Autorio Article Professional Content of Conten	EPORT DOCUMENTATION 1. REPORT NO. PAGE Biological Repo		3. Recipie	Int's Accession No.
Reference 4 Referred 4 Barbara J. Abraham and Perian L. Billon 4 Netwide 4 Barbara J. Abraham and Perian L. Billon 4 Performing Organization Name and Address 11. Contractific) or Grank(0) Na. National Wildlife Service U.S. Army Corps of Engineers U.S. Dept. of the Interior P.O. Box 631 Wishington, DC 20240 Vicksburg, MS 39180 ************************************	The and Subthle Spacing Profiles: Life Histories an	d Environmental		
(Mid Atlantic) Softshell Clam Attraction Performing Organization Name and Address Performing Organization Name and Address It Contraction Name and Address It Contraction Name and Address Second Organization Name and Address National Wetlands Research Center U.S. Aruy Corps of Engineers Witerways Experiment Station Proof Research Center Second Organization Name and Address Weshington, DC 20240 Vicksburg, MS 39180 Second Name Supplementary Motes *U.S. Aruy Corps of Engineers report No. TR EL-82-4 Advectultimit 200 work0 The softshell clam supports the third most valuable connercial clam fishery in the United States. Density is highest at depths of 3-4 m temperatures less than 28 °C, and salinities greater than 3 ppt. Its near-shore habitat makes it easily threatened by pollution., 'Clam beds in some places have been closed because of contamination by bacteria. Softshell clams are more sensitive to oil pollution than are the other clams that share its habitat. The softshell clam supports are more sensitive to oil pollution than are the other clams that share its habitat. The softshell clams spring (sometimes in early summer) and again in fall. Nate of the plankton. It attaches to the substrate and can move and reattach itself. Eventually, it adopts the adult lifestyle and occupies a perument herrow, usually in sady bottown with less than 50% silt. <				
Barbara J. Abraham and Perian L. Dillon 10. Project/Test/West Unit No. Performing Organization Name and Address 10. Project/Test/West Unit No. Assessment Organization Name and Address 11. Contraction Section Name and Address National Weilands Research Center U.S. Army Corps of Engineers Witerways Experiment Station U.S. Dept. of the Interior Witerways Experiment Station Wishington, DC 20240 Vicksburg, M6 39180 *U.S. Army Corps of Engineers report No. TR EL-82-4 A demetUmit: 200 words) The softshell clam supports the third most valuable connercial clam fishery in the United States. Density is highest at depths of 3-4 m temperatures less than 28 °C, and salinities greater than 3 ppt. Its near-shore habitat makes it easily threatened by pollution., 'Clam beds in score places have been closed because of contamiation by bacteria. Softshell clams are more sensitive to oil pollution than are the other clams that share its habitat. The softshell clam spays in spring (sometimes in early summer) and again in fall. In 30-48 h after fertilization, a pelagic veliger larva develops and persists for 2-6 weeks. Then it settles out of the plankton. It attaches to the substrate and can move and reatach itself. Eventually, it adopts the dult lifestyle and occupies a permanent burrow, usually in sandy bottom with less than 50% silt. Adult clams feed by filtering small particles from the water colum. Predators of adult clams include crabs, fish, birds, and raccoons. 7 DecementAnalymi + Descriptor Ethering schemet, environmental req	•			
Partnering Organization Name and Address IA Project/Test/Werk Unit No. Seconsering Organization Name and Address II. Contrest(C) or Grani(G) No. Seconsering Organization Name and Address II. Contrest(C) or Grani(G) No. Seconsering Organization Name and Address U.S. Army Corps of Engineers National Wildlife Service Witerways Experiment Station U.S. Dept. of the Interior P.O. Box 631 Wushington, DC 20240 Vicksburg, MS 39180 * U.S. Army Corps of Engineers report No. TR EL-82-4 * Autrest/Umit: 200 word0 The softshell clams supports the third most valuable connercial clam fishery in the United States. Density is highest at depths of 3.4 m temperatures less than 28 °C, and salinities greater than 3 spt. Its near-shore habitat makes it easily threatened by pollution.' Clam beds in some places have been closed because of contamination by bacteria. Softshell clams are more sensitive to oil pollution than are the other clam that share its habitat. The softshell clam spawns in spring (sometimes in early summer) and again in fall. In 36-48 h after fertilization, a pelagic veliger larva develops and persists for 2.6 weeks. Then it settles out of the plankton. It attaches to the substrate and can move and reattach itself. Eventually, it adopts the adult lifestyle and occupies a permanent burrow, usually in sandy bottom with less than 50% silt. Adult clams feed by filtering small particles from the water column. Predators of adult clams fore dy adults can withstand long periods of anaerobiosi			S. Perform	ning Organization Rept. N
2. Someoring Organization Name and Address National Wetlands Research Center U.S. Army Corps of Engineers Fish and Wildlife Service Witerways Experiment Station U.S. Dept. of the Interior P.O. Box 631 Washington, DC 20240 Vicksburg, MS 39180 14. Support 5. Supplet of the Interior P.O. Box 631 *U.S. Army Corps of Engineers report No. TR EL-82-4 5. Advantume 200 word) The softshell clam supports the third most valuable commercial clam fishery in the United States. Density is highest at depths of 3-4 m temperatures less than 28 °C, and salinities greater than 3 ppt. Its near-shore habitat mkes it easily threatened by pollution.' Clam sheds in some places have been closed because of contanination by bacteria. Softshell clam sprues in spring (sometimes in early summer) and again in fall. In 36-48 h after fertilization, a pelagic veliger larva develops and persists for 2-6 weeks. Then it settles out of the plankton. It attaches to the substrate and can move and reattach itself. Eventually, it adopts the adult lifestyle and occupies a permanent burrow, usually in sandy bottom with less than 50% silt. Adult clams fielde crabs, fish, birds, and raccoons. The 24-h LC _{CO} values for summer-acclimited clams have been reported as 32.5-34.4 °C. Juveniles and adults can withstand long periods of anaerobiosis. 7. DecommentAmprin - Descriptor Extraries, Fisheries, Temperature, Salinity, Sediments, Feeding habits, Clams, Life cycles, Oxygen, Contaminants, Water pollution		lon		
Commentation Name and Address (0) National Wetlands Research Center U.S. Army Corps of Engineers Fish and Wildlife Service Witerways Experiment Station U.S. Dept. of the Interior P.O. Box 631 Washington, DC 20240 Vicksburg, MS 39180 Wetherwise Notes "U.S. Army Corps of Engineers report No. TR EL-82-4 A detrectUmpt 200 words) The softshell clam supports the third most valuable connercial clam fishery in the United States. Density is highest at depths of 3-4 m temperatures less than 28 °C, and salinities greater than 3 ppt. Its near-shore habitat makes it easily threatened by pollution.' (Clam beds in some places have been closed because of contamination by bacteria. Softshell clams are more sensitive to oil pollution than are the other clams that share its habitat. The softshell clam spawns in spring (sometimes in early summer) and again in fall. In 36-48 h after fortilization, a pelagic veliger larva develops and persists for 2-6 weeks. Then it settles out of the plankton. It attaches to the substrate and can move and reattach itself. Eventually, it adopts the adult lifestyle and occupies a permanent burrow, usually in sandy bottom with less than 50% silt. Adult clams feed by filtering smll particles from the water colum. Predators of adult clams include crabs, fish, birds, and raccoons. The 24-h LC _{CO} values for summer-acclimated clams have been reported as 32.5-34.4 °C. Juveniles and adults can withstand long periods of anaerobiosis. 2. domintAmpine - Duschyptone 10 Security Clans(This Report)	Performing Organization Name and Address		JU. Projec	T/Tesk/Work Unit No.
Commentation Name and Address (0) National Wetlands Research Center U.S. Army Corps of Engineers Fish and Wildlife Service Witerways Experiment Station U.S. Dept. of the Interior P.O. Box 631 Washington, DC 20240 Vicksburg, MS 39180 Wetherwise Notes "U.S. Army Corps of Engineers report No. TR EL-82-4 A detrectUmpt 200 words) The softshell clam supports the third most valuable connercial clam fishery in the United States. Density is highest at depths of 3-4 m temperatures less than 28 °C, and salinities greater than 3 ppt. Its near-shore habitat makes it easily threatened by pollution.' (Clam beds in some places have been closed because of contamination by bacteria. Softshell clams are more sensitive to oil pollution than are the other clams that share its habitat. The softshell clam spawns in spring (sometimes in early summer) and again in fall. In 36-48 h after fortilization, a pelagic veliger larva develops and persists for 2-6 weeks. Then it settles out of the plankton. It attaches to the substrate and can move and reattach itself. Eventually, it adopts the adult lifestyle and occupies a permanent burrow, usually in sandy bottom with less than 50% silt. Adult clams feed by filtering smll particles from the water colum. Predators of adult clams include crabs, fish, birds, and raccoons. The 24-h LC _{CO} values for summer-acclimated clams have been reported as 32.5-34.4 °C. Juveniles and adults can withstand long periods of anaerobiosis. 2. domintAmpine - Duschyptone 10 Security Clans(This Report)			11. Contro	act(C) or Grant(G) No.
2. Separate Organization Norms and Address National Witlands Research Center U.S. Army Corps of Engineers Witerways Experiment Station P. 0. Box 631 Wishington, DC 20240 Vicksburg, M6 39180 3. Supplementary Notes *U.S. Army Corps of Engineers report No. TR EL-82-4 5. Army Corps of Engineers report No. TR EL-82-4 5. Army Corps of Engineers report No. TR EL-82-4 5. AttractUmit 200 words) The softshell clam supports the third most valuable connercial clam fishery in the United States. Density is highest at depths of 3-4 m temperatures less than 28 °C, and salinities greater than 3 ppt. Its near-shore habitat makes it easily threatened by pollution., ' Clam beds in some places have been closed because of contamination by bacteria. Softshell clams are more sensitive to oil pollution than are the other clams that share its habitat. The softshell clam spawns in spring (sometimes in early summer) and again in fall. In 36-48 h after fertilization, a pelagic veliger larva develops and persists for 2-6 weeks. Then it settles out of the plankton. It attaches to the substrate and can move and reattach itself. Eventally, it adopts the adult lifestyle and occupies a permnent burrow, usually in sandy bottom with less than 50% silt. Adult clams include crabs, fish, birds, and raccoons. The 24-h LC _{C0} values for summer-acclimated clams have been reported as 32. 5-34. 4 °C. Juveniles and adults can withstand long periods of anaerobiosis. 7. DecomentAdurit - Descripton Estuaries, Fisheries, Temperature, Salinity, Sediments, Feeding			(C)	
National Wetlands Research Center Fish and Wildlife Service U.S. Arny Corps of Engineers Witerways Experiment Station P. 0. Box 631 13. Type of Report & Point &				
Fish and Widlife Service Wetrway's Experiment Station U.S. Dept. of the Interior P.O. Box 631 Whishington, DC 20240 Vicksburg, MS 39180 14. Supplementary Notes *U.S. Army Corps of Engineers report No. TR EL-82-4 S. Autrottumit: 200 words) The softshell clam supports the third most valuable commercial clam fishery in the United States. Density is highest at depths of 3-4 m temperatures less than 28 °C, and salinities greater than 3 ppt. Its near-shore habitat makes it easily threatened by pollution., 'C clam beds in some places have been closed becaus it easily threatened by pollution., 'C clam bab in some places have been closed becaus and persists for 2-6 weeks. Then it settles out of the plankton. It attaches to the substrate and can move and reattach itself. Eventually, it adopts the adult lifestyle and occupies a permanent burrow, usually in sandy bottom with less than 50% silt. Adult clams feed by filtering small particles from the water colum. Predators of adult clams include crabs, fish, birds, and raccoons. The 24-h LC _{EQ} values for summer-acclimated clams have been reported as 32. 5-34. 4 °C. Juveniles and adults can withstand long periods of anaerobiosis. 7. DecomentAmpine - Descripton Estaries, Fisheries, Temperature, Salinity, Sediments, Feeding habits, Clams, Life cycles, Oxygen, Contaminants, Water pollution b. Montifien/Open-Ended lerms Softshellclam, Mya aremaria, environmental requirements 10. Securit Classified 20. No		U.S. Annu Conne of Engine	ng <u>19 tu</u>	a of Ponest & Basiad Causer
U.S. Dept. of the Interior P.0. Box 631 Vicksburg, MS 39180 14. 3. Supplementary Notes *U.S. Army Corps of Engineers report No. TR EL-82-4 5. AdvicetUmit 200 words) The softshell clam supports the third most valuable connercial clam fishery in the United States. Density is highest at depths of 3-4 m temperatures less than 28 °C, and salinities greater than 3 ppt. Its near-shore habitat makes it easily threatened by pollution.,' Clam beds in some places have been closed because of contamination by bacteria. Softshell clams are more sensitive to oil pollution than are the other clams that share its habitat. The softshell clam spawns in spring (sometimes in early summer) and again in fall. In 36-48 h after fertilization, a pelagic veliger larva develops and persists for can move and reattach itself. Eventually, it adopts the adult lifestyle and occupies a permanent burrow, usually in sandy bottom with less than 50% silt. Adult clams feed by filtering small particles from the water colum. Predators of adult clams include crabs, fish, birds, and raccoons. The 24-h LC ₅₀ values for summer-acclimated clams have been reported as 32.5-34.4 °C. Juveniles and adults can withstand long periods of anaerobiosis. 7. Decument Analysis - Descriptor Estuaries, Fisheries, Temperature, Salinity, Sediments, Feeding habits, Clam, Life cycles, Oxygen, Contaminants, Water pollution b. Identifien/OpenEndedTerma Softshellclam, Mya arenaria, environmental requirements c. COSATI Field/Group 11. No. of Pages Unclassified 12. No. of Pages Unclassified <td></td> <td></td> <td></td> <td>e of Report & Period Covers</td>				e of Report & Period Covers
Washington, DC 20240 Vicksburg, MS 39180 14 3. Supplementary Notes *U.S. Army Corps of Engineers report No. TR EL-82-4 5. AdvectUmit: 200 words) The softShell clam supports the third most valuable connercial clam fishery in the United States. Density is highest at depths of 3-4 m temperatures less than 28 °C, and salinities greater than 3 pt. Its near-shore habitat makes it easily threatened by pollution., 'Clam beds in some places have been closed because of contamination by bacteria. Softshell clams same more sensitive to oil pollution than are the other clams that share its habitat. The softshell clam spawns in spring (sometimes in early summer) and again in fall. In 36-48 h after fortilization, a pelagic veliger larva develops and persists for 2-6 weeks. Then it settles out of the plankton. It attaches to the substrate and can move and reattach itself. Eventually, it adopts the adult lifestyle and occupies a permnent burrow, usually in sandy bottom with less than 50% silt. Adult clams feed by filtering small particles from the water colum. Predators of adult clams include crabs, fish, birds, and raccoons. The 24-h LC ₅₀ values for summer-acclimated clams have been reported as 32.5-34.4 °C. Juveniles and adults can withstand long periods of anaerobiosis. 7. DocumentAnalysis - Descriptor Estuaries, Fisheries, Temperature, Salinity, Sediments, Feeding habits, Clams, Life cycles, Oxygen, Contaminants, Water pollution b. Identifier/OpenEnded from c. COMMI Field/Group 10. Security Class (This Report) 21. No. of Pages Availability Statement 11. S				
*U.S. Army Corps of Engineers report No. TR EL-82-4 & AbstractUmit: 200 words) The softshell clam supports the third most valuable connercial clam fishery in the United States. Density is highest at depths of 3-4 m temperatures less than 28 °C, and salinities greater than 3 ppt. Its near-shore habitat makes it easily threatened by pollution.,' Clam beds in some places have been closed because of contamination by bacteria. Softshell clams are more sensitive to oil pollution than are the other clams that share its habitat. The softshell clam spawns in spring (sometimes in early summer) and again in fall. In 36-48 h after fertilization, a pelagic veliger larva develops and persists for 2-6 weeks. Then it settles out of the plankton. It attaches to the substrate and can move and reattach itself. Eventually, it adopts the adult lifestyle and occupies a permanent burrow, usually in sandy bottom with less than 50% silt. Adult clams feed by filtering small particles from the water colum. Predators of adult clams include crabs, fish, birds, and raccoons. The 24-h LC _{E0} values for summer-acclimated clams have been reported as 32.5-34.4 °C. Juveniles and adults can withstand long periods of anaerobiosis. 7. DocumentAnayrsis - Descriptor Estuaries, Fisheries, Temperature, Salinity, Sediments, Feeding habits, Clams, Life cycles, Oxygen, Contaminants, Water pollution b. Identifien/OpenEndedTerms Softshellclam, Mya arenaria, environmental requirements 10. Identified/Group a. Availability Statement 10. Security Class(filed 11. Initieed availability 12. Price			14.	
*U.S. Army Corps of Engineers report No. TR EL-82-4 & AbstractUmit: 200 words) The softshell clam supports the third most valuable connercial clam fishery in the United States. Density is highest at depths of 3-4 m temperatures less than 28 °C, and salinities greater than 3 ppt. Its near-shore habitat makes it easily threatened by pollution.,' Clam beds in some places have been closed because of contamination by bacteria. Softshell clams are more sensitive to oil pollution than are the other clams that share its habitat. The softshell clam spawns in spring (sometimes in early summer) and again in fall. In 36-48 h after fertilization, a pelagic veliger larva develops and persists for 2-6 weeks. Then it settles out of the plankton. It attaches to the substrate and can move and reattach itself. Eventually, it adopts the adult lifestyle and occupies a permanent burrow, usually in sandy bottom with less than 50% silt. Adult clams feed by filtering small particles from the water colum. Predators of adult clams include crabs, fish, birds, and raccoons. The 24-h LC _{E0} values for summer-acclimated clams have been reported as 32.5-34.4 °C. Juveniles and adults can withstand long periods of anaerobiosis. 7. DocumentAnayrsis - Descriptor Estuaries, Fisheries, Temperature, Salinity, Sediments, Feeding habits, Clams, Life cycles, Oxygen, Contaminants, Water pollution b. Identifien/OpenEndedTerms Softshellclam, Mya arenaria, environmental requirements 10. Identified/Group a. Availability Statement 10. Security Class(filed 11. Initieed availability 12. Price	0	2		
A Adstruct(Umit 200 word) The softshell clam supports the third most valuable connercial clam fishery in the United States. Density is highest at depths of 3-4 m temperatures less than 28 °C, and salinities greater than 3 ppt. Its near-shore habitat makes it easily threatened by pollution.,' Clam beds in some places have been closed because of contamination by bacteria. Softshell clams are more sensitive to oil pollution than are the other clams that share its habitat. The softshell clam spawns in spring (sometimes in early summer) and again in fall. In 36-48 h after fertilization, a pelagic veliger larva develops and persists for 2-6 weeks. Then it settles out of the plankton. It attaches to the substrate and can move and reattach itself. Eventually, it adopts the adult lifestyle and occupies a permanent burrow, usually in sandy bottom with less than 50% silt. Adult clams feed by filtering small particles from the water column. Predators of adult clams include crabs, fish, birds, and raccoons. The 24-h LC ₅₀ values for summer-acclimated clams have been reported as 32.5-34.4 °C. Juveniles and adults can withstand long periods of anaerobiosis. 7. DocumentAnalysis - Descriptors Estuaries, Fisheries, Temperature, Salinity, Sediments, Feeding habits, Clams, Life cycles, Oxygen, Contaminants, Water pollution b. Identifien/Open-Ended Terms Softshellclam, Mya arenaria, environmental requirements c. COSATI Field/Group Lawsinability 19. Security Class(ThisReport) Unclassified 21. Mo. of Pages Unclassified 22. P	5. Supplementary Notes			
The softshell clam supports the third most valuable connercial clam fishery in the United States. Density is highest at depths of 3-4 m temperatures less than 28 °C, and salinities greater than 3 ppt. Its near-shore habitat makes it easily threatened by pollution.,' Clam beds in some places have been closed because of contanination by bacteria. Softshell clams are more sensitive to oil pollution than are the other clams that share its habitat. The softshell clam spawns in spring (sometimes in early summer) and again in fall. In 36-48 h after fertilization, a pelagic veliger larva develops and persists for 2-6 weeks. Then it settles out of the plankton. It attaches to the substrate and can move and reattach itself. Eventually, it adopts the adult lifestyle and occupies a permanent burrow, usually in sandy bottom with less than 50% silt. Adult clams feed by filtering small particles from the water column. Predators of adult clams include crabs, fish, birds, and raccoons. The 24-h LC ₅₀ values for summer-acclimated clams have been reported as 32.5-34.4 °C. Juveniles and adults can withstand long periods of anaerobiosis. 7. DocumentAnabynis • Descriptors Estuaries, Fisheries, Temperature, Salinity, Sediments, Feeding habits, Clams, Life cycles, Oxygen, Contaninants, Water pollution b. Identifiers/Open-Ended Jarms Softshellclam,Mya arenaria, environmental requirements e. COSATI Field/Group a. Availability Statement Unlimited availability 1º. Security Class(This Report) 12. No. of Pages 10. Inclassified 12. Prides	*U.S. Army Corps of Engineers repo	rt No. TR EL-82-4		
United States. Density is highest at depths of 3-4 m temperatures less than 28 °C, and salinities greater than 3 ppt. Its near-shore habitat makes it easily threatened by pollution.,' Clam beds in some places have been closed because of contamination by bacteria. Softshell clams are more sensitive to oil pollution than are the other clams that share its habitat. The softshell clam spawns in spring (sometimes in early summer) and again in fall. In 36-48 h after fertilization, a pelagic veliger larva develops and persists for 2-6 weeks. Then it settles out of the plankton. It attaches to the substrate and can move and reattach itself. Eventually, it adopts the adult lifestyle and occupies a permanent burrow, usually in sandy bottom with less than 50% silt. Adult clams feed by filtering small particles from the water colum. Predators of adult clams include crabs, fish, birds, and raccoons. Predators of anaerobiosis. 7. DocumentAnalysis - Descripton Estuaries, Fisheries, Temperature, Salinity, Sediments, Feeding habits, Clams, Life cycles, Oxygen, Contaminants, Water pollution Predators of Pages b. Identifiera/Open-Ended Terms Softshellclam, Mya arenaria, environmental requirements Prediction frequency c. COSATI Field/Group 19. Security Class (This Report) 21. No. of Pages a. Availability Statement 19. Security Class (This Report) 21. No. of Pages Unlimited availability 21. No. of Pages 1	5. Abstract (Limit: 200 words)			
Juveniles and adults can withstand long periods of anaerobiosis. 7. Document Analysis • . Descriptors Estuaries, Fisheries, Temperature, Salinity, Sediments, Feeding habits, Clams, Life cycles, Oxygen, Contaminants, Water pollution b. Identifiers/Open-Ended Terms Softshellclam, Mya arenaria, environmental requirements e. COSATI Field/Group 8. Aveilability Statement Unlimited availability 19. Security Class (This Report) 21. No. of Pages Unclassified 22. Price	by pollution.,' Clam beds in some p bacteria. Softshell clams are m clams that share its habitat. The softshell clam spawns in sprin In 36-48 h after fertilization, 2-6 weeks. Then it settles out of can move and reattach itself. Even a permanent burrow, usually in sand Adult clams feed by filtering sma	places have been closed bec ore sensitive to oil pollur ng (sometimes in early sum a pelagic veliger larva de f the plankton. It attacl entually, it adopts the adul y bottom with less than 50% ll particles from the wate	ause of cont tion than a mer) and aga velops and hes to the s t lifestyle silt.	tamination by re the other nin in fall. persists for substrate and and occupies
Estuaries, Fisheries, Temperature, Salinity, Sediments, Feeding habits, Clams, Life cycles, Oxygen, Contaminants, Water pollution b. Identifiers/Open-Ended Terms Softshellclam, Mya arenaria, environmental requirements c. COSATI Field/Group 8. Availability Statement Unlimited availability 10. Security Class (This Report) 21. No. of Pages 1 20. Security Class (This Page) 22. Price	The 24-h LC ₅₀ values for summer-ac Juveniles and adults can withstand	cclimated clams have been r long periods of anaerobiosi	eported as : s.	32.5-34.4 °C.
Clams, Life cycles, Oxygen, Contaminants, Water pollution b. Identifiers/Open-Ended Terms Softshellclam, Mya arenaria, environmental requirements c. COSATI Field/Group 8. Availability Statement Unlimited availability 21. No. of Pages 22. Price 22. Price 22. Price 23. No. of Pages 24. No. of Pages 25. Security Class (This Page) 22. Price 23. No. of Pages 24. Price 25. Price 26. Security Class (This Page) 22. Price 23. No. of Pages 24. Price 25. Price 26. Security Class (This Page) 26. Security Class (This Page) 27. Price 28. Availability 29. Security Class (This Page) 20. Security Class (This Page) 20. Security Class (This Page) 22. Price 23. Price 24. Price 25. Price 26. Price 27. Price 27. Price 28. Price 29. Price 20. Security Class (This Page) 20. Security Class (This Page) 20. Price 20. Security Class (This Page) 20. Price 21. Price 21. Price 23. Price 24. Price 25. Price 25. Price 26. Price 27.	7. Document Analysis • . Descriptors			
Softshellclam, Mya arenaria, environmental requirements c. COSATI Field/Group 8. Availability Statement Unlimited availability 20. Security Class (This Page) Unclassified 21. No. of Pages Unclassified 22. Price Unclassified			nts, Feed	ing habits,
Softshellclam, Mya arenaria, environmental requirements c. COSATI Field/Group 8. Availability Statement Unlimited availability 20. Security Class (This Page) Unclassified 21. No. of Pages Unclassified 22. Price Unclassified	b. Identifiers/Open-Ended Terms			
8. Availability Statement 19. Security Class (This Report) 21. No. of Pages Unclassified 1 Unlimited availability 20. Security Class (This Page) 22. Price Unclassified 21. No. of Pages 21. No. of Pages	Softshellclam, <u>Mya</u> ar <u>enaria,</u> env	ironmental requirements		
Unclassified1Unlimited availability20. Security Class (This Page) Unclassified22. Price	c. COSATI Field/Group			
UnclassifiedUnlimited availability20. Security Class (This Page) Unclassified22. Price Unclassified	8. Availability Statement			21. No. of Pages 18
	Unlimited availability	20. Security Class (This Page)	
	pe ANSI-239.18)	Uncl assi f	ied	OPTIONAL FORM 272 (4-

(Formeriy NTIS-35) Department of Commerce





As the Nation's principal conservation agency, the Department of the Interior has responsibility for most of our nationally owned public lands and natural resources. This includes fostering the wisest use of our land and water resources, protecting our fish and wildlife, preserving theenvironmental and cultural values of our national parks and historical places, and providing for the enjoyment of life through outdoor recreation. The Department assesses our energy and mineral resources and works to assure that their development is in the best interests of all our people. The Department also has a major responsibility for American Indian reservation communities and for people who live in island territories under U.S. administration.